Weekly update on Variants of Concern (VOC)

05 January, 2023

Of all positive samples sequenced* in epi week 51 (December 18 - December 24) in BC, nearly all were confirmed Variants of Concern (VOCs). Over time, the distribution of variants demonstrate the temporality and changing nature of VOCs circulating as shown in Figure 1. Detection of BA.5, including all descendant sublineages, remains the dominant strain in BC. The number of recombinants (naturally occurring merge of virus variants) detected has slightly increased in recent weeks.

Due to the large diversity in BA.5 sublineages (>100 descendants), the total sequenced for each individual descendant strain is low and collapsed in the 'Other*' category in Figure 1 which shows the top 20 most prevalent lineages since June 2021. Lineages sequenced in the most recent week of data available categorized as 'Other*' are listed in the footnote of the figure. This report provides more detail for the breakdown of sequenced samples in the past six weeks of data available (Figure 5).

Data from epi week 51 may reflect partial data; estimates are expected to change as more specimens are received and sequenced.

SARS-CoV2 samples genome sequenced by BCCDC Lineage 7-day rolling frequency since June 1, 2021. Top 20 lineages only shown, remainder classified as 'Other' (Alpha) B.1.1.7 (Omicron) BA.1.15 (Omicron) BA.1.17.2 (Delta) AY.25.1 Frequency, % (7-day rolling average) (Delta) AY.27 (Omicron) BA.1.20 (Omicron) BA.2 (Delta) AY.44 75 (Delta) AY.74 (Omicron) BA.2.12.1 (Gamma) P.1.14 (Omicron) BA.2.3 (Omicron) BA.1 (Omicron) BA.5.1 (Omicron) BA.1.1 (Omicron) BA.5.2 50 (Omicron) BA.1.1.10 (Omicron) BA.5.2.1 (Omicron) BA.1.1.16 Other* (Omicron) BA.1.1.6 25 Samples sequenced per day (7 day rolling average)

Figure 1. Twenty most prevalent lineages in British Columbia, June 1, 2021 - December 24, 2022**

Collection Date

Other, in the most recent week of data, includes: BA.5.2.14, BA.5.2.25, BA.5.2.28, BF.11, BQ.1, BQ.1.1., BQ.1.2.*, BQ.1.3, BQ.1.5, CM.8.1, XBB.1, XBB.1.5

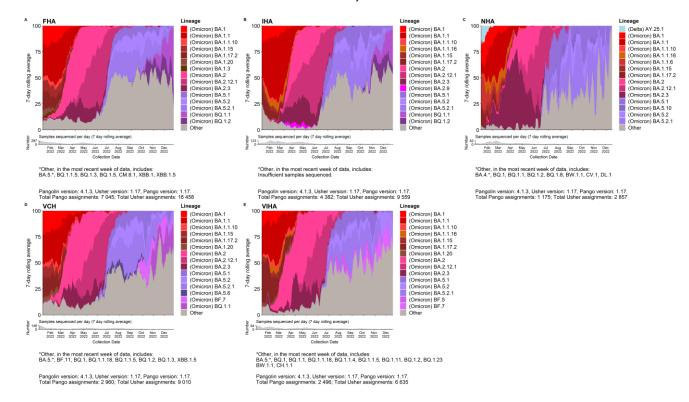
Pangolin version: 4.1.3, Usher version: 1.17, Pango version: 1.17. Total Pango assignments: 55 661; Total Usher assignments: 79 389

Data from the PLOVER system at the BCCDC Public Health Lab.

^{**}Dashed lines indicate the time of changes in whole genome sequencing (WGS) sampling strategy (epi week 22: all positive samples; epi week 36: transition from full sequencing to sequencing a subset of 10% of representative samples in addition to all targeted samples, while keeping a monthly census of all positive samples on the first week of the month; epi week 46: transition to WGS of all positive samples; epi week 51: transition from full sequencing to sequencing a subset of representative positive samples in addition to priority cases (including outbreaks, long-term care, vaccine escape, travel-related, hospitalization).

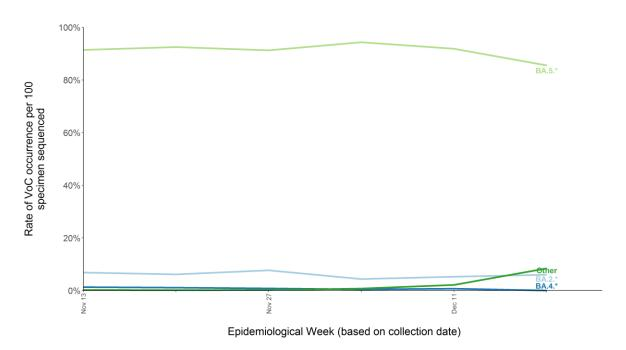
As shown in Figure 2, Omicron sub-lineages have different prevalence distribution in each health authority. Lineages sequenced in the most recent week of data available categorized as 'Other*' are listed in the footnote of the figure.

Figure 2. Fifteen most prevalent lineages in British Columbia by Health Authority, January 1, 2022 - December 24, 2022



Pangolin designation beyond three sub-lineages (e.g. BA.5.x.x.x) results in the assignment of a new naming convention whereby a new lineage (e.g. BE) is assigned. These new designations (e.g. BE, BM, etc.) are collapsed in their parental lineage (e.g. BA.5*) in Figure 3. Recombinants are collapsed in the 'Other' category.

Figure 3. Proportion of lineages # sequenced over the past 6 weeks from 06 November, 2022 to December 24, 2022

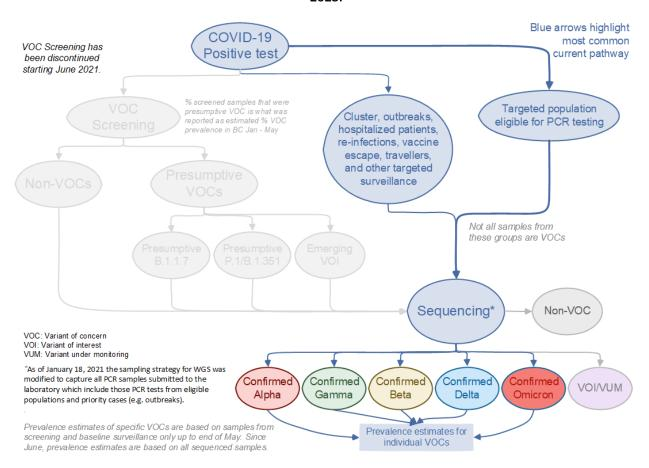


[#] See appendix for the definitions of VOC lineages

Monitoring of Variants

BCCDC Public Health Laboratory is continuously monitoring for both VOCs and VOIs and it is tracking a regularly updated Variants Under Monitoring (VUMs) by adapting and optimizing its sampling strategy. To address the latest VOC, Omicron, sequencing of all positives samples was resumed with retrospective specimens collected from November 15th 2021 - December 20th 2021. The sampling strategy for WGS was modified starting December 21st 2021 to capture a subset of representative positive specimens in addition to the priority cases (including outbreaks, long-term care, vaccine escape, travel-related, hospitalization). Reflecting the current testing guidelines, most sequencing is now through positive PCR samples as shown in Figure 4. As of October, 2022 priority cases no longer include travel testing due to the ending of COVID-19 emergency border measures.

Figure 4. Overview of the screening and sequencing process applied to positive COVID-19 tests in BC, Dec 2023.



Please note the turnaround time sequencing which takes approximately 7-11 days, but it could also take longer if there are lab backlogs or if there are delays in receiving current positive samples from frontline laboratories.

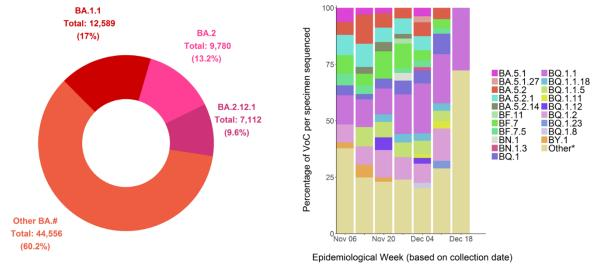
Whole genome sequencing (WGS)

Whole genome sequencing (Illumina only) was performed on 183474 specimens up to epi week 51 (December 18 - December 24) in BC. Figure 4 above illustrates BC's whole genome sequencing strategy of COVID cases.

The VOCs represent a cumulative 98.6% of all the variants that were detected in the province since the start of the pandemic (see <u>WGS frequency of lineages table</u> on BCCDC website). The Delta (n = 57837) and Omicron (n = 74037) variants account for largest proportion of the VOCs. Omicron includes B.1.1.529, the parent lineage, and BA sub-lineages (Figure 5 and appendix Table).

Figure 5. Distribution of Omicron**

Panel A: three most prevalent lineages cumulatively; Panel B: sublineages in the past 6 weeks

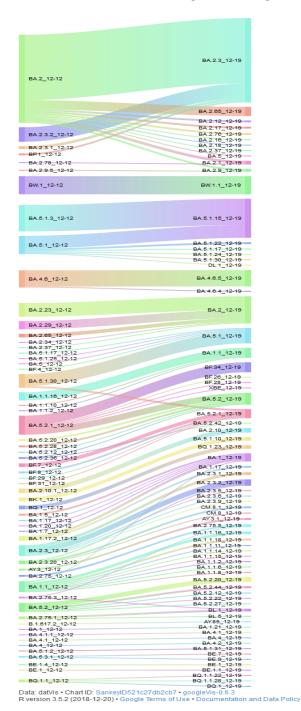


Lineages with less than 10 samples sequenced a week are binned into `Other`

^{**} These counts represent the total number of samples (not cases) sequenced.

BCCDC Public Health Laboratory updates the lineage assignment tool (Pangolin), on an at least weekly basis, to reflect current lineage classification changes as shown in Figure 6.

Figure 6. Lineage assignment changes* in Pangolin



6

Appendix — VOC Lineages*** Table

| voc | Associated Lineages |
|-----------|---|
| Alpha | B.1.1.7, Q.* |
| Beta | B.1.351, B.1.351.* |
| Gamma | P.1, P.1.* |
| Delta | B.1.617.2, AY.* |
| Omicron** | B.1.1.529, BA.*, BA, BC, BD, BE, BF, BG, BH, BJ, BK, BL, BM, BN, BP, BQ, BR, BS, BT, BU, BV, BW, BY, BZ, CA, CB, CC, CD, CE, CF, CG, CH, CJ, CK, CL, CM, CN, CP, CQ, CR, CS, CT, CU, CV, CW, CY, XE, XG, XH, XJ, XK, XL, XM, XN, XP, XQ, XR, XT, XU, XV, XW, XY, XZ, XAA, XAB, XAC, XAD, XAE, XAF, XAG, XAH, XAJ, XAK, XAL, XAM, XAN, XAP, XAQ, XAR, XAS, XAT, XAU, XAV, XAW, XAZ, XBB, XBC, XBD, XBE |

^{*} Indicates an additional numerical value (e.g. Q.1).

^{**} Lineages starting with X indicate a recombination of Omicron variants.

^{***} Lineage assignments are based on the use of Pangolin, an epidemiological lineage assignment tool (github.com/cov-lineages/pangolin); these may change with time as new SARS-CoV-2 genomic data becomes available.