Monkeypox Surveillance Report

British Columbia As of September 26, 2022 2:00 PM



Introduction

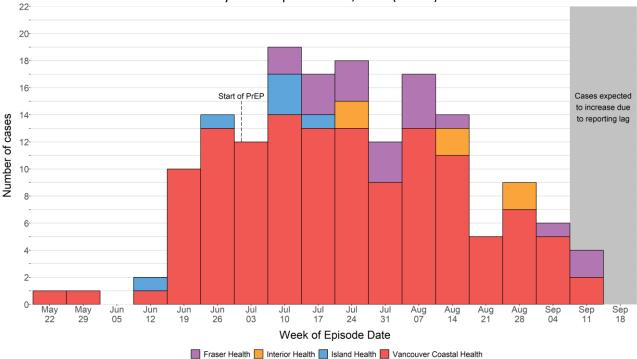
This summary is prepared at the BCCDC in collaboration with regional health authorities in BC. Epidemiological data are summarized to provide an understanding of the public health risk of Monkeypox. Data in this summary are based on confirmed cases reported to BCCDC by Health Authorities as of the date and time indicated above. The information in this report may be incomplete for the more recent cases. The current case definitions are available on the <u>BCCDC website</u>.

Overview

- The total number of confirmed monkeypox cases is 162. The weekly incidence has been stable during July and August, and is starting to decline.
- Over 3,100 monkeypox virus tests have been performed in BC.
- For the vast majority of cases, the most likely mode of transmission was person-to-person transmission through close, intimate contact during sex.
- Over 18,000 doses of Imvamune[®] vaccine have been administered in BC.



Figure 1. Confirmed monkeypox cases by week of episode date¹ and health authority, BC, May 15 to September 24, 2022 (n=161)



¹ Episode date is the date of the earliest symptom if known, else lab specimen collection date.



Exposure Information

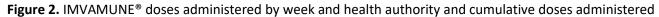
During the public health investigation of monkeypox cases, potential exposures are assessed to better understand sources of infection.

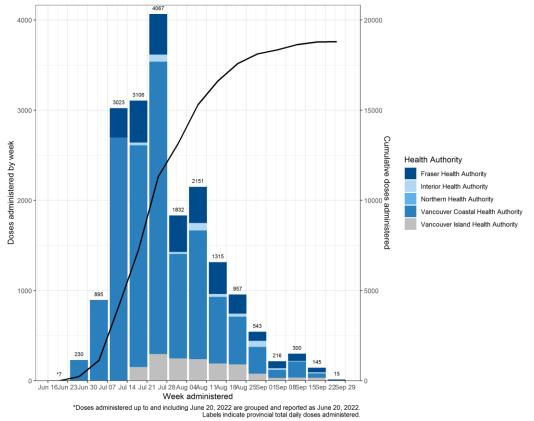
- Based on the exposure information collected, for the vast majority of cases the most likely mode of transmission was person-to-person transmission through close, intimate contact during sex.
- A quarter of all cases had a known contact either with a monkeypox case, a person with symptoms compatible with monkeypox symptoms, or with materials contaminated with monkeypox virus.
- Most cases didn't travel out of BC during the 21 days preceding their illness onset, suggesting acquisition in BC.

Monkeypox Vaccination Campaign

Table 2. Total IMVAMUNE [®] doses administered by health authority		
	Health Authority	Doses Administered
	Fraser Health	2,938
	Northern Health	38
	Vancouver Coastal	13,961
	Island Health	1,494
	Interior Health	371
	Total	18,802

Source: Provincial Immunization Registry (PIR), data extracted September 27, 2022 at 9:30 am.²





Source: Provincial Immunization Registry (PIR), data extracted September 27, 2022 at 9:30 am.²

² Delays exist between vaccine administration and documentation into the PIR, therefore these data likely underrepresent total doses provided.