# British Columbia (BC) INFLUENZA SURVEILLANCE 2008-2009 BULLETIN



**BC Centre for Disease Control** 

Vanita Sahni, Travis Hottes, Naveed Janjua, & Danuta Skowronski BCCDC Influenza & Emerging Respiratory Pathogens Team

Number 29: Week 33 August 16 - 22, 2009

## Stable, Above Historical Average Influenza Activity due to Novel Pandemic H1N1 in BC

## **Contents:**

Highlights Page 1 Sentinel Physicians Page 1 **MSP** Page 1 **ILI Outbreaks** Page 1 Laboratory Reports Page 1 Novel Pandemic H1N1 Page 2 Canadian Data Page 2 International Data Page 2 Page 3 Vaccine Composition List of Acronyms Page 3 Web Sites Page 3 Weekly Sentinel ILI Graph Page 4 MSP Graphs Pages 4-6 ILI Outbreaks Graph Page 6 Lab Summary Graphs Page 7 nH1N1 Graphs Page 8 ILI Outbreak Form Page 9

## **Highlights**

In week 33 (Aug 16 - 22), the proportion of patients presenting to sentinel physicians with ILI was similar to previous weeks, but remained above the expected range for this time of year. Medical Services Plan claims for influenza illness remained consistent with the historical median. No school or facility influenza outbreaks were reported during this period. Thirteen percent (40/296) of respiratory specimens tested at the BC Provincial Laboratory were positive for novel pandemic H1N1 virus (nH1N1) in week 33, a decrease from 27% in week 30. Together, BC surveillance indicators suggest signs of decline in influenza activity though it is still above average for this time of year, predominantly attributed to nH1N1.

## **Sentinel Physicians**

During week 33, the percentage of patients presenting to sentinel physicians with ILI was 0.3%, this is similar to the previous week, but a decrease from 0.37% during week 30 (See graph on page 4.)

#### **MSP**

Influenza illness as a proportion of all submitted BC Medical Services Plan (MSP) claims were at levels consistent with the historical median in week 33. On a regional level VIHA and Fraser maintained elevated proportion of claims related to ILI compared to previous years (See graphs on pages 4-6.)

## **ILI Outbreaks**

No influenza outbreaks were reported in schools or facilities during week 33. Since April 20, when public health partners were first informed of the evolving situation in Mexico, specimens have been submitted to BCCDC Laboratory Services in relation to 33 ILI outbreak investigations (22 in LTCFs, 4 in schools, 2 in ACFs, 2 in correctional facilities, 2 in summer camps, and 1 in a workplace). Influenza A/H3N2 was identified in 4 of the investigations (all LTCFs), nH1N1 was identified in 4 (two summer camps, one school, one correctional facility), influenza B in 1 school, rhino/enterovirus in 3 LTCFs, HMPV in 2 LTCFs, and coronavirus in a workplace. No pathogen was identified in the other 18. (See graph on page 6.)

Please remember to notify BCCDC of any ILI outbreaks occurring in your region by sending an e-mail to <a href="mailto:ilioutbreak@bccdc.ca">ilioutbreak@bccdc.ca</a> and attaching the outbreak report form (a copy is found at the end of this report).

## **Laboratory Reports**

BCCDC Laboratory Services tested 296 respiratory specimens in week 33. No (0.0%) specimens tested positive for human influenza viruses. Forty (13.5%) tested positive for nH1N1, a decrease compared to previous weeks. Other respiratory pathogens detected included: rhino/enterovirus (4.7% of specimens tested), adenovirus (0.3%) and parainfluenza (1.0%).

During week 33, Children's and Women's Health Centre Laboratory tested 42 respiratory specimens. Two tested positive for nH1N1, 1 tested positive for parainfluenza and 1 for adenovirus (See graphs on page 7.)

# British Columbia (BC) INFLUENZA SURVEILLANCE 2008-2009 BULLETIN



## **Novel pandemic H1N1**

BCCDC continues to monitor the novel H1N1 virus pandemic. To date, 4 laboratory confirmed cases have died. The age distribution of nH1N1 cases indicates that younger persons are disproportionately affected. An epidemic curve showing BC ambulatory and hospitalized cases as well as a graph showing the age-stratified cumulative case rates are presented on page 8.

For further description of BC nH1N1 cases, visit: www.bccdc.ca/discond/DiseaseStatsReports/influSurveillanceReports.htm

nH1N1-related information and resources for healthcare professionals are available at:

www.bccdc.ca/resourcematerials/newsandalerts/healthalerts/H1N1FluVirusHumanSwineFlu.htm

## **CANADA**

## **FluWatch**

During week 33 (Aug 16-22), activity levels were similar to the previous week, but are consistent with a declining trend. Compared to week 31 the proportion of tests positive for influenza and ILI consultation rate remained approximately constant at 3.4 % and 12 per 1000 patient visits respectively. These figures illustrate of a decline from 23% tests positive and 41 per 1000 patient visits in the week ending June 13. Overall activity remains higher than expected for this time of year <a href="https://www.phac-aspc.gc.ca/fluwatch/">www.phac-aspc.gc.ca/fluwatch/</a>

## **National Microbiology Laboratory**

Since Sept 1, 2008 and as of August 20, 1298 influenza isolates from provincial and hospital labs have been characterized at the National Microbiology Laboratory (NML):

260 A/Brisbane/59/07(H1N1)-like\* † from BC, AB, SK, MB, ON, QC, NB, NS, & PEI;

172 A/Brisbane/10/07(H3N2)-like\*  $^{\dagger}$  from all ten provinces;

11 B/Florida/04/06(Yamagata)-like\* from AB, ON, QC & NB;

379 B/Malaysia/2506/04(Victoria)-like from all ten provinces;

180 B/ Brisbane/60/08(Victoria)-like † from BC, AB, SK, MB, ON, QC, NB, NS, & NU; and 296 A/California/07/2009-like from BC, AB, SK, MB, ON, QC, NB, NS, NT, & NU;

\* indicates a strain match to the 2008-09 vaccine indicates a strain match to the 2009-10 vaccine

## **Antiviral Resistance**

Drug susceptibility testing at the NML as of August 20 indicated that most (n=318) human influenza A/H1N1 isolates tested to date were resistant to oseltamivir (one human H1N1 isolate identified since mid-April was sensitive). All human H3N2 (n=194), influenza B (n=573), and nH1N1 (n=511) isolates tested at the NML were found to be sensitive to oseltamivir. Of the isolates tested for amantadine resistance, all (n=319) human H1N1 isolates were found to be sensitive, all (n=396) human H3N2 isolates were found to be resistant, and all (n=359) nH1N1 isolates were found to be resistant. All 1291 (256 human H1N1, 190 human H3N2, 578 influenza B, and 267 nH1N1) isolates that have been tested for zanamivir resistance were sensitive.

On July 21, Canada reported its first case of oseltamivir resistant nH1N1 (aka: swine flu) in a patient from Quebec who received post-exposure prophylaxis following illness in a family member. Six other nH1N1 isolates resistant to oseltamvir (from Hong Kong (1), Singapore (1) Japan (3) and Denmark (1)) have been identified in cases.

In summary, global surveillance has shown that circulating nH1N1 viruses are resistant to amantadine but remain sensitive to zanamivir and oseltamivir, although sporadic cases of oseltamivir resistance have been observed.

## **INTERNATIONAL**

In the United States, in the week ending August 22 (week 33) influenza activity levels were stable or declining in most regions, but appears to be increasing in the Southeast; overall, ILI activity remained higher than usual for this time of year. Eighteen percent of respiratory specimens tested in reference laboratories during this week were positive for influenza, representing an overall decrease from the peak of 39% during week ending June 20. Ninety-nine percent of the subtyped influenza A viruses were nH1N1. Influenza activity in Europe remains low in most countries, with the exception of Ireland and the UK (Northern Ireland). Norway which reported medium activity predominantly due to nH1N1 for the week ending August 23. Details are available at: http://www.cdc.gov/flu/weekly/ and http://www.eiss.org .

Several countries in the **Southern Hemisphere** previously reporting severe winter influenza activity have now passed the peak. Notably as of August 14<sup>th</sup> in Australia, most jurisdictions are reporting that

<sup>§</sup> A/California/07/2009 (H1N1) is the variant reference virus (nH1N1) selected by WHO as a potential candidate for a pandemic influenza A/H1N1 vaccine.

# British Columbia (BC) INFLUENZA SURVEILLANCE 2008-2009 BULLETIN

nH1N1 activity has either peaked or plateaued and presentations to ERs are decreasing; children under 5 years remain the most frequently hospitalized age group. In New Zealand as of August 23, nH1N1 activity continues to decline; consultations with sentinel physicians have declined to less than half those observed during the peak in early July, but remain elevated compared to previous years. The highest consultation rates are among children less than 5 years, followed by the 5-19 and 20-34 age groups. In Chile as of August 22 there is a clear downward trend in the number of cases from the peak in early July; the highest rates are observed among children aged 5-14 years. In Argentina, the number of confirmed cases also continues to decrease from the peak in late June. For the week ending August 15, 92% of circulating respiratory viruses in ages >5 years were nH1N1; among ages 5 years and under the proportion is 23%. In South Africa, as of August 16, laboratories are reporting that nH1N1 is the dominant influenza subtype.

For more information, see:

http://www.health.gov.au/internet/main/publishing.nsf/Content/cda-surveil-ozflu-flucurr.htm

http://www.surv.esr.cri.nz/virology/influenza\_weekly\_update.php
For up-to-date information on nH1N1 globally, visit the WHO
website at:

http://www.who.int/csr/disease/swineflu/en/index.html

## **Vaccine Composition**

The 2008-09 influenza vaccine contained the following virus antigens:

- A/Brisbane/59/2007(H1N1)-like
- A/Brisbane/10/2007(H3N2)-like
   Note: A/Uruguay/716/2007(H3N2) is antigenically equivalent to A/Brisbane/10/2007(H3N2) and may be included by vaccine producers.
- B/Florida/04/2006(Yamagata lineage)-like

The WHO has announced the recommended components of the 2009-10 northern hemisphere seasonal influenza vaccine:

- A/Brisbane/59/2007(H1N1)-like
- A/Brisbane/10/2007(H3N2)-like
- B/Brisbane/60/2008(Victoria lineage)-like

Thus, only the B component will be changed from the 2008-09 vaccine. For additional information, visit: http://www.who.int/csr/disease/influenza/200902\_recommendation.pdf.

\_

## Contact Us:

**Epidemiology Services** 

BC Centre for Disease Control (BCCDC) 655 W. 12<sup>th</sup> Ave, Vancouver BC V5Z 4R4 Tel: (604) 660-6061 / Fax: (604) 660-0197 InfluenzaFieldEpi@bccdc.ca



## BC Centre for Disease Control

**ACF:** Acute Care Facility **AI:** Avian Influenza

FHA: Fraser Health Authority
HMPV: Human metapneumovirus
HSDA: Health Service Delivery Area
IHA: Interior Health Authority

ILI: Influenza-Like Illness
LTCF: Long Term Care Facility
MSP: BC Medical Services Plan
NHA: Northern Health Authority

**NML:** National Microbiological Laboratory **OIE:** World Organization for Animal Health

RSV: Respiratory syncytial virus

VCHA: Vancouver Coastal Health Authority VIHA: Vancouver Island Health Authority WHO: World Health Organization

### **Web Sites**

### 1. Influenza Web Sites

Canada – Flu Watch:

http://www.phac-aspc.gc.ca/fluwatch/

NACI Statement on Influenza Vaccination for the 2008-09

Season: http://www.phac-aspc.gc.ca/publicat/ccdr-

rmtc/08vol34/acs-3/index-eng.php Washington State Flu Updates:

http://www.doh.wa.gov/ehsphl/epidemiology/CD/HTML/FluU

pdate.htm

USA Weekly Surveillance reports:

http://www.cdc.gov/flu/weekly/

European Influenza Surveillance Scheme:

http://www.eiss.org/index.cgi

WHO - Global Influenza Programme:

http://www.who.int/csr/disease/influenza/mission/

WHO - Weekly Epidemiological Record:

http://www.who.int/wer/en/ Influenza Centre (Australia):

http://www.influenzacentre.org/

### 2. Avian Influenza Web Sites

World Health Organization – Avian Influenza: <a href="http://www.who.int/csr/disease/avian\_influenza/en/">http://www.who.int/csr/disease/avian\_influenza/en/</a> World Organization for Animal Health: <a href="http://www.oie.int/eng/en\_index.htm">http://www.oie.int/eng/en\_index.htm</a>

### 3. This Report On-line

http://www.bccdc.ca/dis-

cond/DiseaseStatsReports/influSurveillanceReports.htm

## 4. Swine Influenza Web Sites

BCCDC: http://www.bccdc.ca/dis-cond/a-z/ h/HumanSwineFlu/default.htm
PHAC: http://www.phac-aspc.gc.ca/alert-

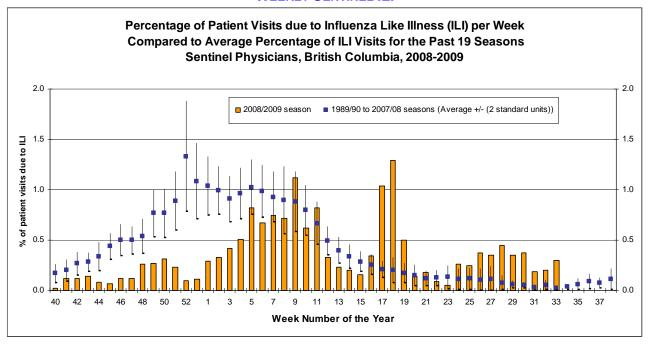
alerte/swine 200904-eng.php

US CDC: http://www.cdc.gov/swineflu/index.htm

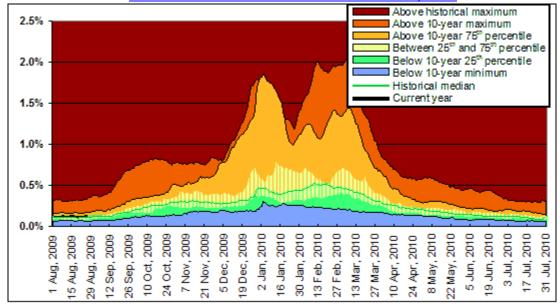
WHO: http://www.who.int/csr/disease/swineflu/en/index.html



## **WEEKLY SENTINEL ILI**



## INFLUENZA ILLNESS CLAIMS\* VIA BC MEDICAL SERVICES PLAN (MSP) ENTIRE PROVINCE – CURRENT TO AUGUST 26, 2009



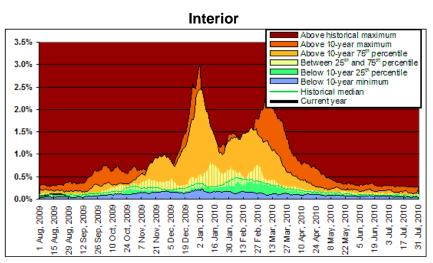
<sup>\*</sup> Influenza illness is tracked as the percentage of all submitted MSP general practitioner claims with ICD-9 code 487 (influenza).

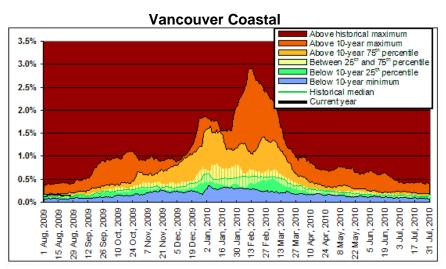
Note: MSP week 27 Sep 2008 corresponds to sentinel ILI week 40.

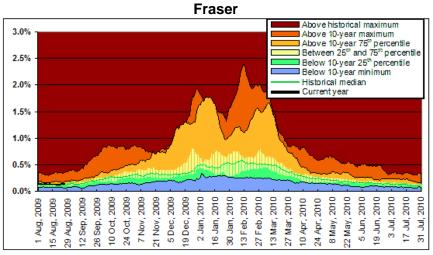
# British Columbia (BC) INFLUENZA SURVEILLANCE 2008-2009 BULLETIN

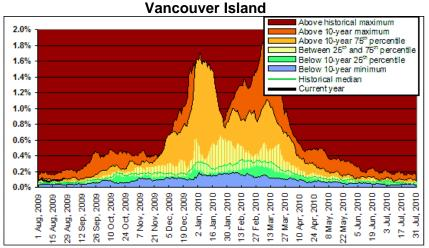


## INFLUENZA ILLNESS CLAIMS\* VIA BC MEDICAL SERVICES PLAN (MSP) BY REGIONAL HEALTH AUTHORITY (RHA) – CURRENT TO AUGUST 26, 2009



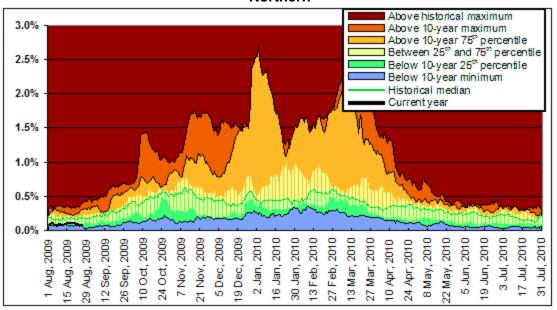




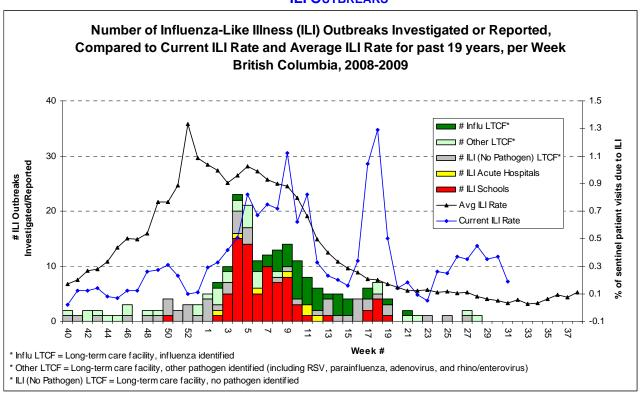




## Northern

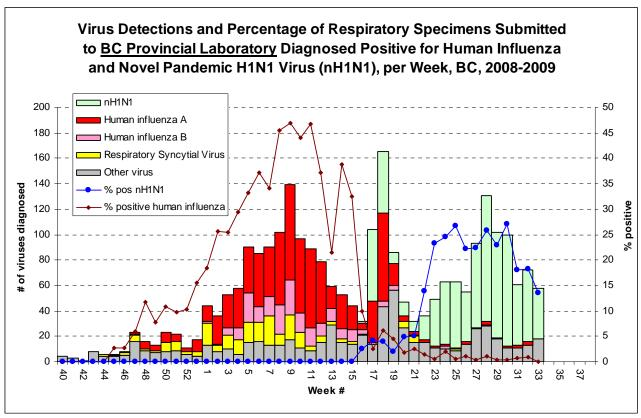


## **ILI OUTBREAKS**

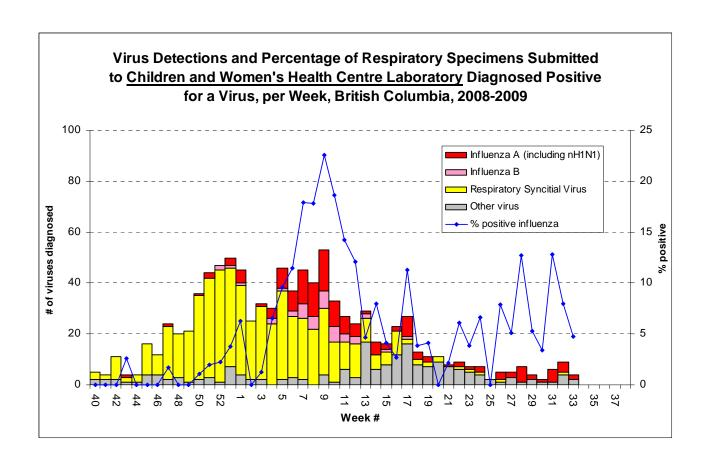




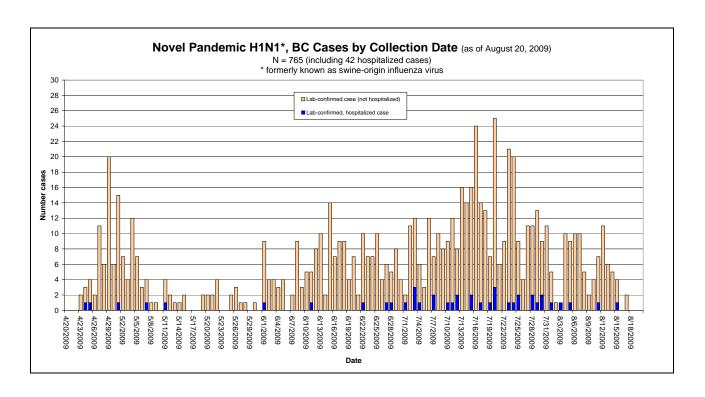
## **LABORATORY SUMMARY**

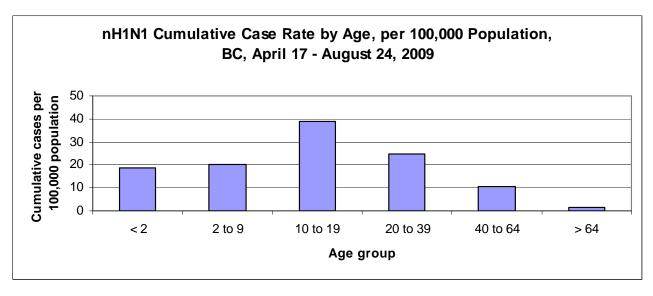


**Note:** The increase in bars during weeks 17-19 above reflects the large surge in specimens submitted to BCCDC for testing (2594 specimens were tested, a 5-fold increase over the number of tests performed during the 3-week period of peak activity this season).



## **nH1N1 – RELATED GRAPHS**





## Influenza-Like Illness (ILI) Outbreak Summary Report Form

Please complete and email to ilioutbreak@bccdc.ca or fax to (604) 660-0197

**ILI**: Acute onset of respiratory illness with fever and cough and with one or more of the following: sore throat, arthralgia, myalgia, or prostration which *could* be due to influenza virus. In children under 5, gastrointestinal symptoms may also be present. In patients under 5 or 65 and older, fever may not be prominent.

Schools and work site outbreak: greater than 10% absenteeism on any day, most likely due to ILI.

Residential institutions (facilities) outbreak: two or more cases of ILI within a seven-day period.

Person Reporting:		Title:		
			Email:	
Healt	h Authority:	HSD	PA:	
Full F	acility Name:			
Is this	s report:	otification (complete section	n B below; Section D	if available)
	•	(complete section C below	v; Section D if availab	le)
	☐ Outbrea	ak Over <i>(complete section</i>	C below; Section D if	available)
ECTIO	ON B: First Notifica	ation		
Туре	of facility: □ LTCF	☐ Acute Care F	lospital □ Se	enior's Residence
	(if ward or	wing, please specify name		
	☐ Workpla	· <del>· ·</del>	es:) 🗆 O	•
Date	of onset of first case of	f ILI (dd/mm/yyyy):	//	
	Numbers to date	Residents/Students	Staff	
	Total			
	With ILI			
	Hospitalized			
	Died			
		Outbrook Doolared Ov	er	
Date	r, date outbreak decla	nt case of ILI (dd/mm/yyyy red over (dd/mm/yyyy):	)://	/ /
Date	of onset for most rece r, date outbreak decla Numbers to date	nt case of ILI (dd/mm/yyyy red over (dd/mm/yyyy):	)://	
Date	of onset for most rece r, date outbreak decla  Numbers to date  Total	nt case of ILI (dd/mm/yyyy red over (dd/mm/yyyy):	)://	
Date	of onset for most rece r, date outbreak decla  Numbers to date  Total  With ILI	nt case of ILI (dd/mm/yyyy red over (dd/mm/yyyy):	)://	
Date	of onset for most rece r, date outbreak decla  Numbers to date  Total  With ILI  Hospitalized	nt case of ILI (dd/mm/yyyy red over (dd/mm/yyyy):	)://	
Date	of onset for most rece r, date outbreak decla  Numbers to date  Total  With ILI	nt case of ILI (dd/mm/yyyy red over (dd/mm/yyyy):	)://	
Date If ove	of onset for most rece r, date outbreak decla  Numbers to date  Total  With ILI  Hospitalized	nt case of ILI (dd/mm/yyyy red over (dd/mm/yyyy):  Residents/Students	)://	