

British Columbia Influenza Surveillance Bulletin

Influenza Season 2017-18, Number 20, Week 13 March 25 to 31, 2018

Table of Contents:

British Columbia:				
Sentinel Physicians Children's Hospital ER Medical Services Plan Laboratory Surveillance ILI Outbreaks	Page 2 Page 2 Page 3 Page 5 Page 8			
<u>Canada:</u>				
FluWatch Activity levels NML Strain Characterization NML Antiviral Resistance Mid-season VE Estimates Antiviral Guidelines	Page 10 Page 10 Page 10 Page 11 Page 12			
International:				
USA (CDC) WHO	Page 13 Page 13			
Influenza Vaccine Components (WHO Recommendations)				
2017-18 Northern Hemisphere 2018-19 Northern Hemisphere	<u>Page 14</u> Page 14			
Additional Information:				
Explanatory note List of Acronyms Web Sites Outbreak Report Form	<u>Page 15</u> <u>Page 15</u> <u>Page 15</u> <u>Page 16</u>			

Ongoing influenza activity in BC but with continued decline since epidemic peak

During week 13 (March 25 to 31, 2018), there was continued decline in influenza activity in BC although some surveillance indicators suggest slightly elevated levels compared to expected for this time of year.

Influenza positivity at the BCCDC Public Health Laboratory remained steady at 28% in week 13 with a roughly equal contribution of influenza A and B. Among influenza A detections, A(H3N2) remains the dominant subtype; however, A(H1N1)pdm09 has also been detected.

Seven new lab-confirmed influenza outbreaks were reported with onset during the most recent week 13 (ending March 31, 2018). All 7 outbreak reports were from long-term care facilities (LTCFs). Of these 7 outbreaks, 3 had influenza B detected and 4 had influenza A detected of which one was identified to be A(H3N2) and 3 were without subtype specified.

In addition, 7 other LTCF outbreaks were newly but retrospectively reported to BCCDC from the prior 3 week period, adding to tallies displayed in previously distributed bulletins for those recent weeks.

Prepared by BCCDC Influenza & Emerging Respiratory Pathogens Team

Report Disseminated: April 5, 2018



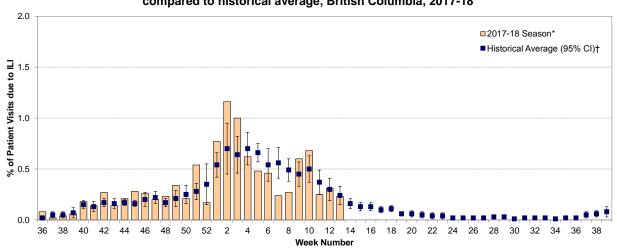




British Columbia

Sentinel Physicians

The proportion of patients with influenza-like illness (ILI), among those presenting to sentinel sites, was within expected levels for week 13. Rates are subject to change as reporting becomes more complete. To date, 39% of sentinel sites have reported data for week 13.

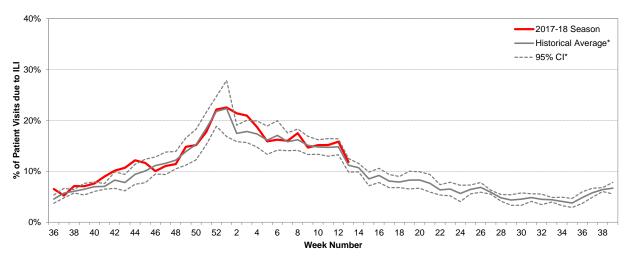


Percent of patient visits to sentinel physicians due to influenza-like illness (ILI) compared to historical average, British Columbia, 2017-18

* Data are subject to change as reporting becomes more complete. † 10-year historical average for 2017-18 season based on 2005-06 to 2016-2017 seasons, excluding 2008-09 and 2009-10 due to atypical seasonality; CI=confidence interval.

BC Children's Hospital Emergency Room

In week 13, the proportion of visits to BC Children's Hospital Emergency Room (ER) attributed to ILI remained within expected levels for this period.



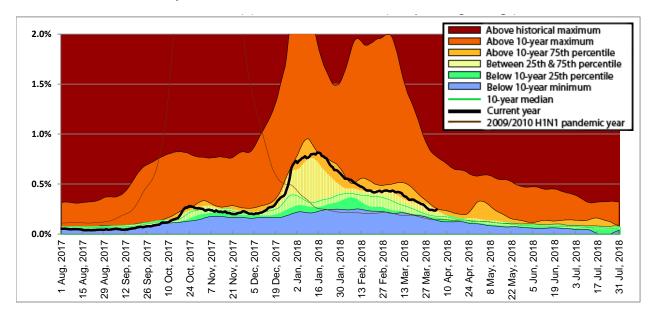
Percent of patients presenting to BC Children's Hospital ER attributed to influenza-like illness (ILI), British Columbia, 2017-18

Source: BCCH Admitting, Discharge, Transfer database (ADT). Data includes records with a triage chief complaint of "flu" or "influenza" or "fever/cough." * 5-year historical average for 2017-18 season based on 2012-13 to 2016-17 seasons; Cl=confidence interval.



Medical Services Plan

In week 13, BC Medical Services Plan (MSP) general practitioner claims for influenza illness (II), as a proportion of all submitted MSP claims, declined slightly in the province overall. In week 13, rates for the province overall and in FHA were above the 10-year 75th percentile, while rates in VCHA and VIHA were above the 10-year maximum and rates in IHA and NHA were within expected levels. Perturbations due to spring school break and long weekend holidays should also be taken into account when interpreting patterns over recent weeks.



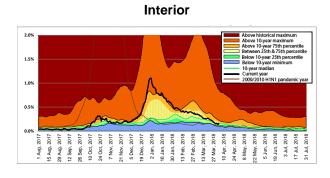
Service claims submitted to MSP for influenza illness (II)* as a proportion of all submitted general practitioner service claims, British Columbia, 2017-18

* Influenza illness is tracked as the percentage of all submitted MSP general practitioner claims with ICD-9 code 487 (influenza).

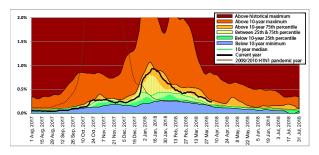
Data for the period August 1, 2009 to July 31, 2010 have been excluded from the 10-year median calculation due to atypical seasonality during the 2009/2010 H1N1 pandemic year. MSP data beginning August 1, 2017 corresponds to sentinel ILI week 31; data are current to April 3, 2018.

Data provided by Population Health Surveillance and Epidemiology, BC Ministry of Health Services.

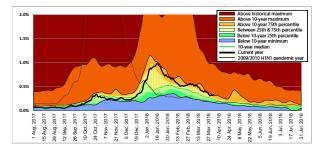




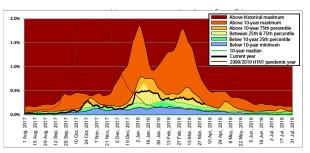




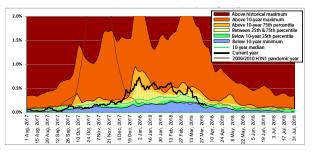
Vancouver Coastal



Vancouver Island



Northern





Laboratory Reports

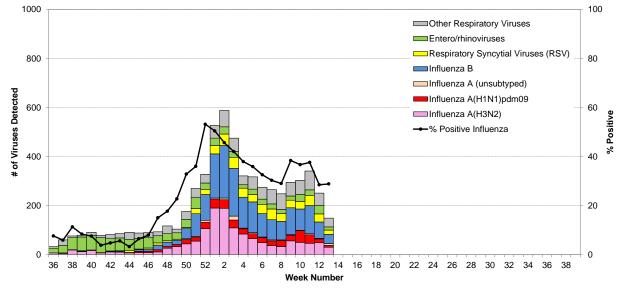
BCCDC Public Health Laboratory

In week 13, 288 patients were tested for respiratory viruses at the BCCDC Public Health Laboratory (PHL). Of these, 82 (28%) tested positive for influenza; 44 (54%) had influenza A detected [30 A(H3N2), 8 A(H1N1)pdm09 and 6 subtype pending] and 38 (46%) had influenza B detected. Influenza positivity at the BCCDC PHL remained steady at 28% in week 13. Influenza A and B each comprised about half of all influenza detections in week 13. Based on national surveillance reports, B(Yamagata) is the predominant influenza B lineage circulating in BC and elsewhere in Canada this season. Influenza A(H3N2) remains the dominant subtype among influenza A detections; however, A(H1N1)pdm09 has also been detected.

Cumulatively during the 2017-18 season (since week 40, starting October 1, 2017), 3,620 (33%) patients tested positive for influenza at the BCCDC PHL, including 1,807 (50%) with influenza A [1,304 A(H3N2), 432 A(H1N1)pdm09, 71 subtype pending], 1,795 (50%) with influenza B and 18 patients with both influenza A [15 with A(H3N2) and three with A(H1N1)pdm09)] and B detected.

More than half (60%) of A(H3N2) cases have been detected among elderly adults \geq 65 years old, with 8% <20 years old, 17% 20-49 years old, and 15% 50-64 years old. Conversely, 39% of influenza B cases have been detected among elderly adults \geq 65 years old, with 17% <20 years old, 24% 20-49 years old, and 20% 50-64 years old. Among A(H1N1)pdm09 cases, only 17% have been detected among elderly adults \geq 65 years old, 37% 20-49 years old, and 17% 50-64 years old.

Respiratory syncytial virus (RSV) and human metapneumovirus (HMPV) were the most commonly detected non-influenza respiratory viruses during this period. RSV detections overall have been less frequent to date this season than in the 2016-17 season (535 vs. 1,466, respectively, between weeks 40 and 13).

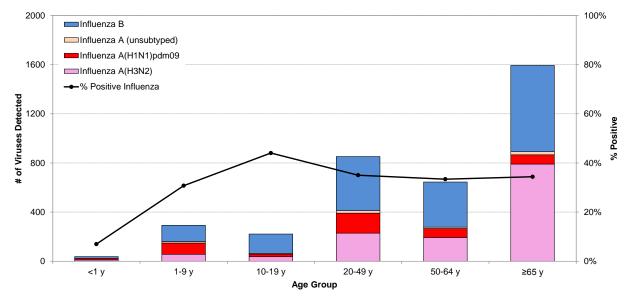


Influenza and other virus detections among respiratory specimens submitted to BCCDC Public Health Laboratory, 2017-18

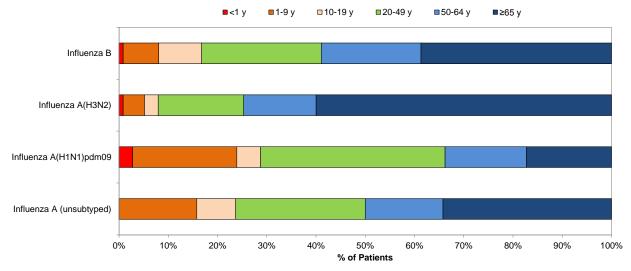
Source: BCCDC Public Health Laboratory (PHDRW); Data are current to April 4, 2018.

BC Centre for Disease Control An agency of the Provincial Health Services Authority

Cumulative number (since week 40) of influenza detections by type subtype and age group, BCCDC Public Health Laboratory, 2017-18



Source: BCCDC Public Health Laboratory (PHDRW); Data are current to April 4, 2018; figure includes cumulative influenza detections for specimens collected from weeks 40-13.



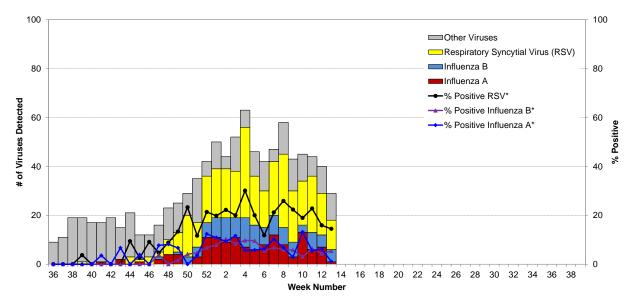
Age distribution of influenza detections (cumulative since week 40), BCCDC Public Health Laboratory, 2017-18

Source: BCCDC Public Health Laboratory (PHDRW); Data are current to April 4, 2018; figure includes cumulative influenza detections for specimens collected from weeks 40-13.



BC Children's and Women's Health Centre Laboratory

In week 13, 92 tests for influenza viruses were conducted at the BC Children's and Women's Health Centre (CWHC) laboratory. Of these, 1 (1%) was positive for influenza A and 5 (5%) were positive for influenza B. RSV was the most commonly detected respiratory virus during this period.



Influenza and other virus detections among respiratory specimens submitted to BC Children's and Women's Health Centre Laboratory, 2017-18

* Positive rates were calculated using aggregate data. The denominators for each rate represent the total number of tests; multiple tests may be performed for a single specimen and/or patient.

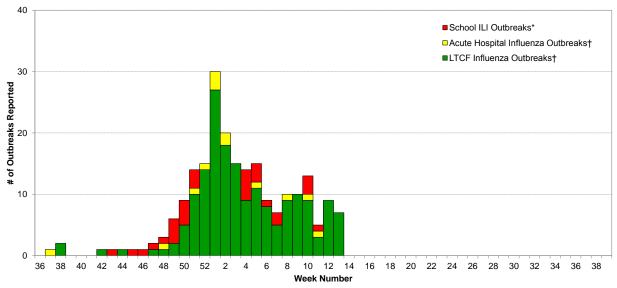


Influenza-like Illness (ILI) Outbreaks

Seven lab-confirmed influenza outbreaks have been reported with onset during the most recent week 13 (ending March 31, 2018). All seven outbreak reports were from long-term care facilities (LTCFs) with one from FHA, five from VCHA and one from VIHA. Of these seven outbreaks, three had influenza B detected and four had influenza A detected of which one was identified to be A(H3N2) and three were without subtype specified. Note also that seven outbreaks from the preceding three week period were newly but retrospectively reported to BCCDC (1 in NHA in week 10, 3 in VCHA in week 10, 2 in VCHA in week 11, 1 in VCHA in week 12) adding to tallies displayed for those weeks compared to previously distributed bulletins.

Cumulatively during the 2017-18 season (since week 37, starting September 10, 2017), 190 labconfirmed influenza outbreaks have been reported, including 68 with influenza A detected [38 A(H3N2), 1 A(H1N1)pdm09 and 29 subtype unknown], 109 with influenza B, 4 with influenza A (H3N2) and influenza B, and 9 with influenza A (subtype unknown) and influenza B; of these, 177 were reported in LTCFs and 13 were reported from an acute care facility. Additionally, 31 school ILI outbreaks have occurred without etiologic agent identified.

So far during this season of mixed A(H3N2) and influenza B co-circulation, the number of long term care facility outbreaks reported since week 40 (n=175) is lower than the tally for the same period during the A(H3N2) dominant epidemic in 2016-17 (n=189) and higher than during the A(H3N2) dominant epidemic in 2014-15 (n=162) and the recent A(H1N1)pdm09 dominant epidemics in 2013-14 (n=10) and 2015-16 (n=27), bearing in mind variation in the timing of seasonal epidemics that may influence final end-of-season comparisons. There has, however, been a greater contribution of outbreaks due to influenza B this season compared to prior recent seasons, mirroring greater influenza B contribution more generally this season, notably B(Yamagata).

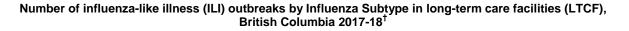


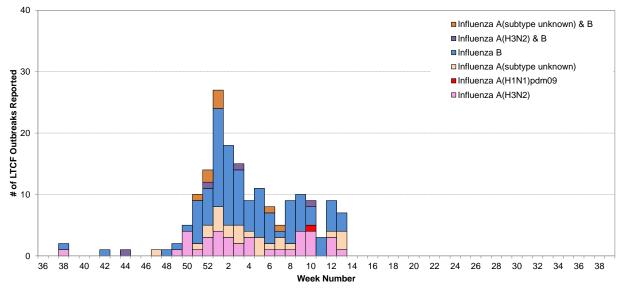
Number of influenza-like illness (ILI) outbreaks reported, British Columbia 2017-18

* School-based ILI outbreak defined as >10% absenteeism on any day, most likely due to ILI.

+ Facility-based influenza outbreaks defined as 2 or more ILI cases within 7-day period, with at least one laboratory-confirmed case of influenza.

BC Centre for Disease Control An agency of the Provide Health Services Authority





† Facility-based influenza outbreaks defined as 2 or more ILI cases within 7-day period, with at least one laboratory-confirmed case of influenza.



National

FluWatch (week 12, March 18 to 24, 2018)

Due to the shortened reporting week, not all data providers were able to report their data. The influenza season peaked in mid-February, but influenza activity remains elevated in many parts of the country. Overall, laboratory detections of influenza are steadily decreasing. To date this season, the majority of laboratory-confirmed cases, hospitalizations and deaths with influenza have been among adults 65 years of age and older. Details are available at: www.canada.ca/en/public-health/services/diseases/flu-influenza-surveillance/weekly-influenza-reports.html.

National Microbiology Laboratory (NML): Strain Characterization

From September 1, 2017 to April 5, 2018, the National Microbiology Laboratory (NML) received 2,856 influenza viruses from Canadian laboratories for antigenic characterization.

Influenza A(H3N2): Of the 1,287 influenza A(H3N2) viruses, only 322 (25%) had sufficient haemagglutination titre for antigenic characterization by haemagglutination inhibition (HI) assay. Of the 322 viruses characterized by HI assay, 257 (80%) were considered antigenically similar to a cell culture-propagated A/Hong Kong/4801/2014-like virus, the WHO-recommended A(H3N2) component for the 2017-18 northern hemisphere influenza vaccine, while 65 (20%) viruses (all belonging to genetic clade 3C.3a) showed reduced titre with ferret antisera raised against cell culture-propagated A/Hong Kong/4801/2014. Of the 321 out of 322 viruses that were antigenically characterized with available sequencing information, 232 belonged to genetic clade 3C.2a, 24 belonged to subclade 3C.2a1 and 65 belonged to clade 3C.3a; sequencing is pending for the remaining isolate. Of the 965 viruses genetically characterized, 862 (89%) were reported to belong to genetic clade 3C.2a, which includes the A/Hong Kong/4801/2014 vaccine strain, while 101 (10%) belonged to subclade 3C.2a1 and 2 belonged to clade 3C.3a.

Influenza A(H1N1)pdm09: All of the 200 A(H1N1)pdm09 viruses characterized were antigenically similar to an A/Michigan/45/2015-like virus, the WHO-recommended influenza A(H1N1) component for the 2017-18 northern hemisphere influenza vaccine.

Influenza B: Of the 1,369 influenza B viruses characterized, 57 (4%) belonged to the B(Victoria) lineage and 1,312 (96%) belonged to the B(Yamagata) lineage. Among the 57 B(Victoria) viruses, 14 (25%) were characterized as antigenically similar to a B/Brisbane/60/2008(Victoria)-like virus, the WHO-recommended influenza B component for the 2017-18 northern hemisphere trivalent influenza vaccine, while 43 (75%) viruses showed reduced titre with ferret antisera produced against cell-propagated B/Brisbane/60/2008. Sequence analysis showed that 42 of the viruses that showed reduced titre had a two-amino acid deletion in the hemagglutinin (HA) gene; sequence is pending for the remaining isolate. Among the 1,312 B(Yamagata) viruses, all were antigenically similar to a B/Phuket/3073/2013(Yamagata lineage)-like virus, the WHO-recommended influenza B component for the 2017-18 northern hemisphere quadrivalent influenza vaccine containing two influenza B strains.

National Microbiology Laboratory (NML): Antiviral Resistance

From September 1, 2017 to April 5, 2018, the NML received influenza viruses from Canadian laboratories for drug susceptibility testing.

<u>Amantadine:</u> Of the 1,403 influenza A viruses [1,238 A(H3N2) and 165 A(H1N1)pdm09] tested against amantadine, all were resistant except eight A(H3N2) viruses which were sensitive.

<u>Oseltamivir</u>: Of the 1,103 influenza viruses [474 A(H3N2), 143 A(H1N1)pdm09, and 486 B] tested against oseltamivir, all were sensitive except one A(H1N1)pdm09 virus with a H275Y mutation which was resistant.

Zanamivir: Of the 1,099 influenza viruses [471 A(H3N2), 143 A(H1N1)pdm09, and 485 B] tested against zanamivir, all were sensitive except one B virus which was resistant.



Mid-season 2017-18 Vaccine Effectiveness Estimates

Canada

On February 1, 2018, Canadian researchers published the first estimates of mid-season influenza vaccine effectiveness (VE) for the 2017-18 season. Adjusted VE against A(H3N2) was low at 17% (95%CI: -14 to 40%). Higher adjusted VE was observed for influenza B at 55% (95%CI: 38 to 68%), despite prominent use of lineage-mismatched B(Victoria) trivalent vaccine in most regions. The full report is available as an open-access publication from EuroSurveillance:

http://www.eurosurveillance.org/content/10.2807/1560-7917.ES.2018.23.5.18-00035

United States

On February 15, 2018, the US CDC published interim estimates of influenza vaccine effectiveness (VE) for the 2017-18 season. Adjusted VE against A(H3N2) was 25% (95% CI: 13 to 36%), comparable to Canadian estimates with both suggesting low protection against the dominant circulating strain. Adjusted VE against influenza B was 42% (95% CI: 25 to 56%), somewhat lower than previous Canadian findings despite the more prominent use of quadrivalent vaccines. The full report is available from Morbidity and Mortality Weekly Report (MMWR):

https://www.cdc.gov/mmwr/volumes/67/wr/mm6706a2.htm?s_cid=mm6706a2_e

Spain (Navarre)

On February 15, 2018, Spanish researchers published interim estimates of influenza vaccine effectiveness (VE) for the 2017-18 season. The adjusted VE against influenza B, predominantly B(Yamagata), was 52% (95% CI: 12 to 74%) in the outpatient setting. This finding suggests moderate, cross-lineage protection against influenza B. The full report is available from Eurosurveillance: https://www.eurosurveillance.org/content/10.2807/1560-7917.ES.2018.23.7.18-00057

Hong Kong

On February 22, 2018, Hong Kong researchers published interim estimates of influenza vaccine effectiveness (VE) among hospitalized children for the 2017-18 season. The 2017-18 season in Hong Kong has been characterized by influenza B(Yamagata) activity. VE among children aged 6 months to 17 years of age was 65% (95% CI: 40 to 80) for influenza B. Differences in study design, patient populations and other epidemiological factors, as well as the use of predominantly quadrivalent influenza vaccine, which includes the B(Yamagata) lineage virus, should be taken into account in comparing these findings to other studies. The full report is available from Eurosurveillance:

https://www.eurosurveillance.org/content/10.2807/1560-7917.ES.2018.23.8.18-00062

Europe (I-MOVE Group)

On March 1, 2018, European researchers from the I-MOVE multicentre case-control study published interim estimates of influenza vaccine effectiveness (VE) for the 2017-18 season. The 2017-18 season in I-MOVE countries has been characterised by predominant circulation of influenza B, with a greater proportion of A(H1N1)pdm09 than A(H3N2) among influenza A detections.

Adjusted VE against A(H3N2) was -16% (95% CI: -96 to 31) for all ages suggesting no protection, and consistent with Canadian findings of low VE. Despite predominant use of trivalent influenza vaccine containing lineage-mismatched influenza B(Victoria) antigen, adjusted VE against influenza B, that was predominantly B(Yamagata), was 39% (95% CI: 19 to 54) for all ages and 49% (95% CI: 19 to 67) when restricted to mismatched B(Yamagata) specimens. This finding suggests moderate, cross-lineage protection against influenza B, which has been observed previously for influenza B and is also consistent with Canadian findings. The full report is available from Eurosurveillance:

https://www.eurosurveillance.org/content/10.2807/1560-7917.ES.2018.23.9.18-00086



Updated Antiviral Guidelines

The Association of Medical Microbiology and Infectious Disease Canada (AMMI Canada) previously released guidance on the use of antiviral drugs in anticipation of the low vaccine effectiveness for the 2017-18 influenza season. These guidelines are available at: <u>https://www.ammi.ca/Update/79.ENG.pdf</u>.



International

USA (week 12, March 18 to 24, 2018)

During week 12, influenza activity decreased in the United States (US). Overall, influenza A(H3N2) viruses have predominated this season. However, in recent weeks the proportion of influenza A viruses has declined, and during week 12, influenza B viruses were more frequently reported than influenza A viruses. The percentage of respiratory specimens testing positive for influenza in clinical laboratories decreased. The proportion of deaths attributed to pneumonia and influenza (P&I) was above the system-specific epidemic threshold in the National Center for Health Statistics (NCHS) Mortality Surveillance System. Four influenza-associated pediatric deaths were reported. A cumulative rate of 96.1 laboratory-confirmed influenza-associated hospitalizations per 100,000 population was reported. The proportion of outpatient visits for influenza in Puerto Rico and 16 states was reported as widespread; 22 states reported regional activity; the District of Columbia, Guam and eight states reported local activity; four states reported sporadic activity; and the U.S. Virgin Islands reported no influenza activity. Details are available at: www.cdc.gov/flu/weekly/.

WHO (April 2, 2018)

Influenza activity appeared to decrease in most of the countries in the temperate zone of the northern hemisphere, with exception of Eastern Europe where activity continued to increase. In the temperate zone of the southern hemisphere, influenza activity remained at inter-seasonal levels. Worldwide, influenza A and influenza B accounted for a similar proportion of influenza detections.

From March 5, 2018 to March 18, 2018, the WHO GISRS laboratories tested more than 206,175 specimens, of which 50,579 (25%) were positive for influenza viruses: 23,651 (47%) were typed as influenza A and 26,928 (53%) as influenza B. Of the subtyped influenza A viruses, 6,313 (64%) were influenza A(H1N1)pdm09 and 3,552 (36%) were influenza A(H3N2). Of the characterized B viruses, 3,184 (91%) belonged to the B(Yamagata) lineage and 316 (9%) to the B(Victoria) lineage.

Details are available at: www.who.int/influenza/surveillance_monitoring/updates/en/.

BC Centre for Disease Control An agency of the Provideral Health Services Authority

WHO Recommendations for Influenza Vaccines

WHO Recommendations for 2017-18 Northern Hemisphere Influenza Vaccine

On March 2, 2017, the WHO announced the recommended strain components for the 2017-18 northern hemisphere influenza vaccine:*

- an A/Michigan/45/2015 (H1N1)pdm09-like virus;†
- an A/Hong Kong/4801/2014 (H3N2)-like virus;
- a B/Brisbane/60/2008 (Victoria-lineage)-like virus;
- a B/Phuket/3073/2013 (Yamagata-lineage)-like virus (quadrivalent vaccines only).

* These recommended strains are the same as those recommended for the 2017 southern hemisphere vaccine and represent a change for one of the four components used for the 2016-17 northern hemisphere vaccine.

† Recommended strain represents a change from an A/California/7/2009-like virus, which had been retained as the A(H1N1)pdm09 component since the 2009 pandemic, to an A/Michigan/45/2015-like virus belonging to the phylogenetic subclade 6B.1.

For further details: www.who.int/influenza/vaccines/virus/recommendations/2017 18 north/en/.

WHO Recommendations for the 2018-19 Northern Hemisphere Influenza Vaccine

On February 22, 2018, the WHO announced recommended strain components for the 2018-19 northern hemisphere influenza vaccine:*

- an A/Michigan/45/2015 (H1N1)pdm09-like virus;†
- an A/Singapore/INFIMH-16-0019/2016 (H3N2)-like virus;‡
- a B/Colorado/06/2017-like (Victoria-lineage)virus.§
- a B/Phuket/3073/2013-like (Yamagata-lineage)virus (quadrivalent vaccines only).§

* Recommended strains represent a change for two of the four components used for the 2017-18 northern hemisphere vaccines. Recommended strains are similar to the 2018 southern hemisphere vaccine with the exception of the B/Colorado/06/2017-like virus which replaces the B/Brisbane/60/2008-like virus as the B(Victoria-lineage) virus component.

† Recommended strain is the same as recommended for the 2017-18 northern hemisphere and 2018 southern hemisphere vaccines. The A/Michigan/45/2015-like virus belongs to the phylogenetic subclade 6B.1.

‡ Recommended strain for the A(H3N2) component represents a phylogenetic clade-level change from a clade 3C.2a virus to a clade 3C.2a1 virus.

§ Recommended strain for the influenza B component represents a change for the B(Victoria)-lineage component compared to the 2017-18 northern hemisphere and 2018 southern hemisphere vaccines from a B/Brisbane/60/2008-like virus, which had been retained since the 2009-10 season, to a B/Colorado/06/2017-like virus, belonging to the clade 1A antigenic drift variant with a two-amino acid deletion at positions 162-163. The B(Yamagata)-lineage component, B/Phuket/3073/2013-like virus, recommended for quadrivalent vaccine remains unchanged from the 2017-18 northern hemisphere vaccine.

For further details: http://www.who.int/influenza/vaccines/virus/recommendations/2018_19_north/en/.



Additional Information

Explanatory Note:

The surveillance period for the 2017-18 influenza season is defined starting in week 40. Weeks 36-39 of the 2016-17 season are shown on graphs for comparison purposes.

List of Acronyms:

ACF: Acute Care Facility AI: Avian influenza FHA: Fraser Health Authority HBoV: Human bocavirus HMPV: Human metapneumovirus HSDA: Health Service Delivery Area IHA: Interior Health Authority ILI: Influenza-Like Illness LTCF: Long-Term Care Facility MSP: BC Medical Services Plan
NHA: Northern Health Authority
NML: National Microbiological Laboratory
A(H1N1)pdm09: Pandemic H1N1 influenza (2009)
RSV: Respiratory syncytial virus
VCHA: Vancouver Coastal Health Authority
VIHA: Vancouver Island Health Authority
WHO: World Health Organization

Current AMMI Canada Guidelines on the Use of Antiviral Drugs for Influenza: www.ammi.ca/Update/79.ENG.pdf

Web Sites:

BCCDC Emerging Respiratory Pathogen Updates: http://www.bccdc.ca/health-professionals/data-reports/communicable-diseases/emerging-respiratoryvirus-updates

Influenza Web Sites

Canada – Influenza surveillance (FluWatch): <u>https://www.canada.ca/en/public-health/services/diseases/flu-influenza/influenza-surveillance.html</u> Washington State Flu Updates: <u>http://www.doh.wa.gov/portals/1/documents/5100/420-100-fluupdate.pdf</u> USA Weekly Surveillance Reports: <u>www.cdc.gov/flu/weekly/</u> Joint ECDC – WHO/Europe weekly influenza update (Flu News Europe): <u>flunewseurope.org</u> WHO – Weekly Epidemiological Record: <u>www.who.int/wer/en/</u> WHO Collaborating Centre for Reference and Research on Influenza (Australia): <u>www.influenzacentre.org/</u> Australian Influenza Report: <u>www.health.gov.au/internet/main/publishing.nsf/content/cda-surveil-ozflu-flucurr.htm</u> New Zealand Influenza Surveillance Reports: <u>www.surv.esr.cri.nz/virology/influenza weekly_update.php</u>

Avian Influenza Web Sites

WHO – Influenza at the Human-Animal Interface: <u>www.who.int/csr/disease/avian_influenza/en/</u> World Organization for Animal Health: <u>www.oie.int/eng/en_index.htm</u>

Contact Us:

Tel: (604) 707-2510 Fax: (604) 707-2516 Email: <u>InfluenzaFieldEpi@bccdc.ca</u>

Communicable Disease Prevention and Control Services (CDPACS) BC Centre for Disease Control 655 West 12th Ave, Vancouver BC V5Z 4R4

Online: http://www.bccdc.ca/health-professionals/data-reports/communicable-diseases/influenzasurveillance-reports

Influenza-Like Illness (ILI) Outbreak Summary Report Form

Please complete and email to <u>ilioutbreak@bccdc.ca</u>

Note: This form is for provincial surveillance purposes. Please notify your local health unit per local guidelines/requirements.

ILI : Acute onset of respiratory illness with fever and cough and with one or more of the following: sore throat, arthralgia, myalgia, or prostration which <i>could</i> be due to influenza virus. In children under 5, gastrointestinal symptoms may also be present. In patients under 5 or 65 and older, fever may not be prominent.						
Schools and work site outbreak: greater than 10% absenteeism on any day, most likely due to ILI. Residential institutions (facilities) outbreak: two or more cases of ILI within a seven-day period.						
A	Reporting Inform Person Reporting: Contact Phone: Health Authority: Full Facility Name: Is this report:	First Notification Update (complete	unit/medical health officer Title: Email: HSDA: (complete section B below e section C below; Section complete section C below;	; Section D if available) D if available)		
В	First Notification Type of facility: LTCF Acute Care Hospital Senior's Residence (if ward or wing, please specify name/number:) Workplace School (grades: Other ()					
	Date of onset of fire		/yyy): <u>DD / MMM / YYYY</u>			
		Numbers to date Total	Residents/Students	Staff		
		With ILI				
		Hospitalized				
		Died				
С	Update AND Outbreak Declared Over Date of onset for most recent case of ILI (dd/mm/yyyy): DD / MMM / YYYY If over, date outbreak declared over (dd/mm/yyyy): DD / MMM / YYYY					
		Numbers to date	Residents/Students	Staff		
		Total				
		With ILI Hospitalized				
		Died				
	Laboratory Infor	mation				
D	Laboratory Information Specimen(s) submitted? Yes (location:) □ No □ Don't know If yes, organism identified? Yes (specify:) □ No □ Don't know					