British Columbia (BC) INFLUENZA SURVEILLANCE 2008-2009 UPDATE



Travis Hottes, Naveed Janjua, & Danuta Skowronski BCCDC Influenza & Emerging Respiratory Pathogens Team Number 6: Weeks 53 and 1 Dec 28, 2008 – January 10, 2009

Sporadic but Increasing Influenza Activity in BC

Contents: Overview Page 1 Page 1 Sentinel Physicians **ILI Outbreaks** Page 1 Laboratory Reports Page 1 Oseltamivir Resistance Page 1 Canadian Data Page 2 Page 2 International Data Avian Influenza Page 3 Vaccine Composition Page 3 **Activity Level Definitions** Page 3 List of Acronyms Page 3 Web Sites Page 3 Weekly ILI Graph Page 4 ILI by Health Authority Page 4 ILI Outbreaks Graph Page 5 Lab Summary Graphs Page 6 ILI Outbreak Form Page 7

Highlights

During weeks 53 and 1 (Dec 28, 2008 -January 10, 2009), BC laboratories reported 29 positive respiratory specimens for influenza A and 4 positive specimens for influenza B. To date this season (January 10), 90% (64/71) of influenza isolates have been type A, and of those sub-typed, 88% (37/42) have been A/H1. Oseltamivir resistance continues to be reported in a high proportion of A/H1N1 viruses. Thirty-seven percent of respiratory specimens tested at BC Children's and Women's Health Centre during weeks 53 and 1 were positive for RSV. No influenza outbreaks were reported in weeks 53 and 1. and the rate of ILI visits to physicians remains lower than average for this time of year.

Please remember to notify BCCDC if an outbreak of ILI occurs in your region, by emailing <u>ilioutbreak@bccdc.ca</u> and attaching the outbreak report form (a copy is found at the end of this report).

Sentinel Physicians

Based on the historic range for this time of year, the rate of ILI visits to sentinel physicians was lower than expected. In weeks 53 and 1, the percentages of all patient visits due to ILI were 0.13% and 0.38%, respectively. (See graph and table on page 4.)

ILI Outbreaks

Since the start of the season (Sept 28), specimens have been submitted to BCCDC Laboratory Services in relation to 32 ILI outbreak investigations. Rhino/enterovirus was identified in 11 (34%) of the investigations, parainfluenza in 3 (9%), and RSV in 2 (6%). No pathogen was identified in the other 16 investigations. (See graph on page 5.)

Laboratory Reports

During weeks 53 and 1, BCCDC Laboratory Services tested 144 respiratory specimens. Twenty-one specimens tested positive for influenza A (of which 10 have been sub-typed: 8 as A/H1 and 2 as A/H3), and 2 specimens tested positive for influenza B. An additional 21 specimens tested positive for RSV, 11 for rhino/enterovirus, and 6 for parainfluenza.

During weeks 53 and 1, Children's and Women's Health Centre Laboratory tested 202 respiratory specimens. Influenza was identified in 10 specimens (8 influenza A and 2 influenza B). Seventy-four (77%) specimens tested positive for RSV, 6 for parainfluenza, and 5 for adenovirus. (See graphs on page 6.)

To date this season (January 10), 90% (64/71) of influenza isolates tested at both laboratories have been type A, and of those sub-typed, 88% (37/42) have been A/H1.

Oseltamivir Resistance

During the 2007-08 season, oseltamivir resistance was identified among circulating

British Columbia (BC) INFLUENZA SURVEILLANCE 2008-2009 UPDATE

A/H1N1 viruses worldwide. Testing in Canada indicated that 26% of last season's A/H1N1 isolates were resistant to oseltamivir. To date (January 15), BCCDC has assessed 37 A/H1N1 isolates for oseltamivir resistance; 28 show genotypic evidence of oseltamivir resistance, and the other 9 are indeterminate and undergoing further assessment through sequencing of the neuraminidase gene. None of these specimens was associated with an outbreak. Thus, all A/H1N1 specimens for which oseltamivir sensitivity could be determined have so far been found resistant to date in BC during the 2008-09 season.

Health care providers considering use of antivirals are advised to consult public health and surveillance updates and to stay informed about influenza activity and resistance patterns throughout the season. The BCCDC has shared interim guidelines for antiviral options in the context of evolving resistance patterns with local health authorities. Local health authorities may be consulted for more information.

CANADA

Flu Watch

During weeks 53 and 1, sporadic activity was reported in NT, BC, AB, ON, QC, and NB, with localized activity in parts of AB, SK, and ON. One influenza outbreak was reported in a LTCF in AB during week 52, and 2 outbreaks (1 in ON and 1 in SK) were reported during week 1. Since August 24, 2008 provincial/territorial laboratories have detected 414 cases of influenza, 223 (54%) influenza A and 191 (46%) influenza B. The national rate of ILI visits to sentinel physicians (23 and 18 cases per 1,000 visits during weeks 53 and 1, respectively) is within the expected range for this time of the season. http://www.phac-aspc.gc.ca/fluwatch/

National Microbiology Laboratory

Since Sept 1 and as of Jan 14, 69 influenza isolates from provincial and hospital labs have been characterized at the National Microbiology Laboratory (NML):



16 A/Brisbane/59/07(H1N1)-like* from NS, ON, AB, & BC,

2 A/Brisbane/10/07(H3N2)-like* from ON & BC, 4 B/Florida/04/06(Yamagata)-like* from AB & ON, and 47 B/Malaysia/2506/04(Victoria)-like from ON, QC, & AB.

* indicates a strain match to the vaccine component.

Antiviral Resistance

Drug susceptibility testing at the NML as of Jan 14 showed that all (n=15) H1N1 isolates tested to date were resistant to oseltamivir, while all H3N2 (n=2) and influenza B (n=34) isolates tested were sensitive to oseltamivir. Of those isolates tested for amantadine resistance, all (n=16) H1N1 isolates were found to be sensitive, and all (n=7) H3N2 isolates were found to be resistant. All 47 (11 H1N1, 2 H3N2, and 34 influenza B) isolates that have been tested for zanamivir resistance were sensitive.

INTERNATIONAL

A low level of Influenza activity was reported during weeks 53 and 1 (Dec 28 – Jan 10) in the United States. Widespread activity was reported in one state (Virginia), localized activity was reported in fifteen states (included Montana, which borders BC to the southeast), and sporadic activity was reported in most other states. The rate of ILI visits to sentinel physicians remained below national baseline levels. To date this season, US laboratories have typed 1626 influenza-positive specimens: 1349 (83%) influenza A and 277 (17%) influenza B. Of the influenza A isolates, 548 have been sub-typed, of which 89% were A/H1. One hundred and one of 103 (98%) A/H1 viruses tested were found to be resistant to oseltamivir. For information, visit: http://www.cdc.gov/flu/weekly/.

Most European countries, including all western European countries reported widespread or localized influenza activity during week 1. Of the 5693 influenza virus detections in Europe since the start of the season (week 40), 5474 (96%) were influenza A, and of those subtyped, 94% were A/H3. For more information, please visit: http://www.eiss.org.

British Columbia (BC) INFLUENZA SURVEILLANCE 2008-2009 UPDATE



Avian Influenza

Three additional cases (Egypt, China, and Vietnam) of human H5N1 AI have been reported by the WHO in the past two weeks. Since 2003 and to date (Jan 14, 2009), the WHO has confirmed 394 human AI cases and 248 deaths. For more information on human avian influenza cases please visit:

http://www.who.int/csr/disease/avian_influenza
For further information on confirmed avian
influenza outbreaks in poultry, please visit:
http://www.oie.int/downld/AVIAN%20INFLUENZA/A_AIAsia.htm.

Vaccine Composition

This year's (2008-09) influenza vaccine contains the following virus antigens:

- A/Brisbane/59/2007(H1N1)-like
- A/Brisbane/10/2007(H3N2)-like Note: A/Uruguay/716/2007(H3N2) is antigenically equivalent to A/Brisbane/10/2007(H3N2) and may be included by vaccine producers.
- B/Florida/04/2006(Yamagata lineage)-like

Activity Level Definitions

Sporadic influenza activity: sporadically occurring ILI and laboratory-confirmed influenza during previous 4 weeks, with no outbreaks.

Localized influenza activity: as for sporadic activity, but with ILI outbreaks in schools and worksites, or laboratory-confirmed influenza outbreaks in residential institutions occurring in less than 50% of the influenza surveillance regions during the week of reporting.

Widespread influenza activity: as for localized activity, but with outbreaks occurring in greater than or equal to 50% of the influenza surveillance regions during the week of reporting.

Contact Us:

Epidemiology Services

BC Centre for Disease Control (BCCDC) 655 W. 12th Ave, Vancouver BC V5Z 4R4 Tel: (604) 660-6061 / Fax: (604) 660-0197 InfluenzaFieldEpi@bccdc.ca

List of Acronyms

Al: Avian Influenza

FHA: Fraser Health Authority

HPAI: Highly Pathogenic Avian Influenza **HSDA:** Health Service Delivery Area

IHA: Interior Health Authority
ILI: Influenza-Like Illness
LTCF: Long Term Care Facility
NHA: Northern Health Authority

NML: National Microbiological Laboratory **OIE:** World Organization for Animal Health

RSV: Respiratory syncytial virus

VCHA: Vancouver Coastal Health Authority VIHA: Vancouver Island Health Authority

WHO: World Health Organization

Web Sites

1. Influenza Web Sites

Canada – Flu Watch:

http://www.phac-aspc.gc.ca/fluwatch/

NACI Statement on Influenza Vaccination for the

2008-09 Season: http://www.phac-

aspc.gc.ca/publicat/ccdr-rmtc/08vol34/acs-3/index-

eng.php

Washington State Flu Updates:

http://www.doh.wa.gov/ehsphl/epidemiology/CD/H

TML/FluUpdate.htm

USA Weekly Surveillance reports:

http://www.cdc.gov/flu/weekly/

European Influenza Surveillance Scheme:

http://www.eiss.org/index.cgi

WHO – Global Influenza Programme:

http://www.who.int/csr/disease/influenza/mission/

WHO – Weekly Epidemiological Record:

http://www.who.int/wer/en/

Influenza Centre (Australia):

http://www.influenzacentre.org/

2. Avian Influenza Web Sites

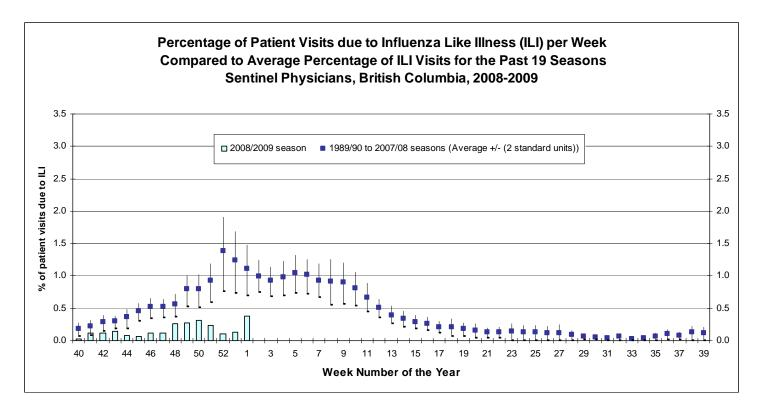
World Health Organization – Avian Influenza: http://www.who.int/csr/disease/avian_influenza/en/ World Organization for Animal Health: http://www.oie.int/eng/en_index.htm

3. This Report On-line

http://www.bccdc.org/content.php?item=35



WEEKLY ILI

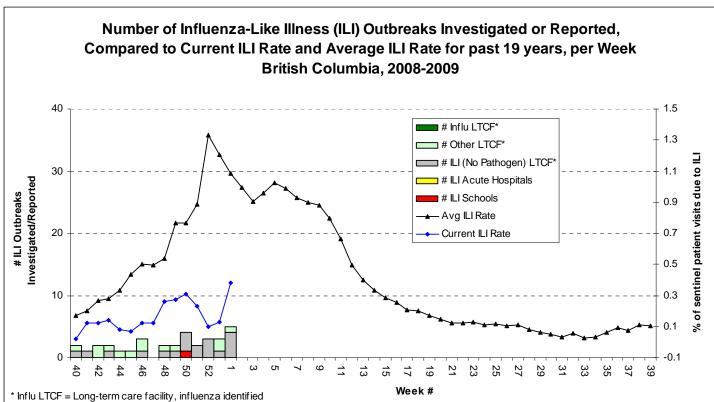


INFLUENZA-LIKE ILLNESS BY HEALTH AUTHORITY

	Week 53			Week 1		
HEALTH	Dec 28 – Jan 3			Jan 4 – 10		
AUTHORITY	ILI Visits	Total Visits	% ILI	ILI Visits	Total Visits	% ILI
Fraser	0	598	0.00%	2	1,075	0.19%
Interior	2	499	0.40%	1	471	0.21%
Northern	1	170	0.59%	1	367	0.27%
Vancouver Coastal	0	1,251	0.00%	5	1,211	0.41%
Vancouver Island	2	1,218	0.16%	8	1,292	0.62%
BC Total	5	3,736	0.13%	17	4,416	0.38%



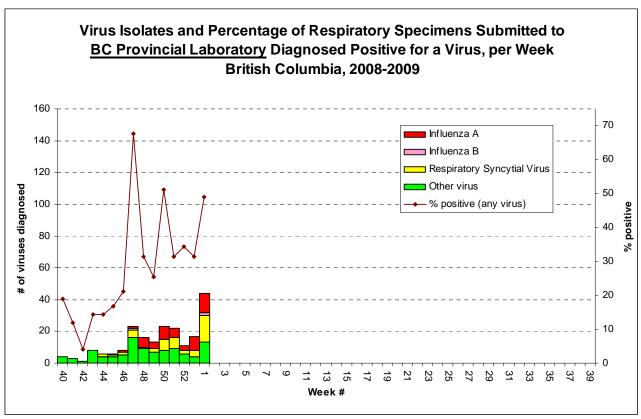
ILI OUTBREAKS

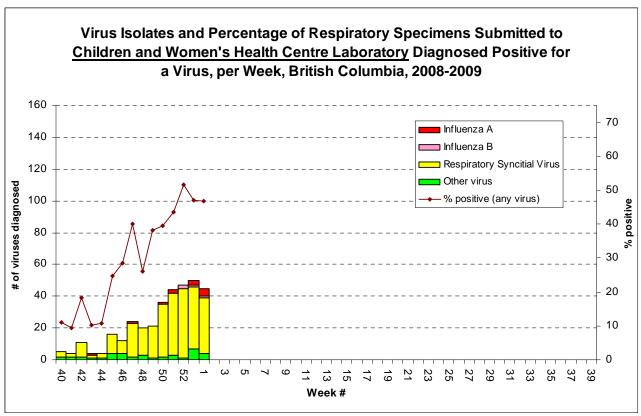


- * Other LTCF = Long-term care facility, other pathogen identified (including RSV, parainfluenza, adenovirus, and rhino/enterovirus)
- * ILI (No Pathogen) LTCF = Long-term care facility, no pathogen identified



LABORATORY SUMMARY







Influenza-Like Illness (ILI) Outbreak Summary Report Form

Please complete and email to ilioutbreak@bccdc.ca or fax to (604) 660-0197

ILI: Acute onset of respiratory illness with fever and cough and with one or more of the following: sore throat, arthralgia, myalgia, or prostration which *could* be due to influenza virus. In children under 5, gastrointestinal symptoms may also be present. In patients under 5 or 65 and older, fever may not be prominent.

Schools and work site outbreak: greater than 10% absenteeism on any day, most likely due to ILI.

Residential institutions (facilities) outbreak: two or more cases of ILI within a seven-day period.

SECTIO	ON A: Reporting Inf	ormation					
Perso	Person Reporting: Title:						
Conta	t Phone: Email:						
Healtl	h Authority:	y: HSDA:					
Full F	acility Name:						
Is this	□ Update (☐ First Notification (complete section B below; Section D if available) ☐ Update (complete section C below; Section D if available) ☐ Outbreak Over (complete section C below; Section D if available)					
SECTIO	ON B: First Notifica	tion					
Туре	Type of facility: ☐ LTCF ☐ Acute Care Hospital ☐ Senior's Residence						
	(if ward or wing, please specify name/number:)						
	☐ Workplace ☐ School (grades:) ☐ Other ()						
Date	of onset of first case of	ILI (dd/mm/yyyy):	//				
	Numbers to date	Residents/Students	Staff				
	Total						
	With ILI						
	Hospitalized						
	Died						
Date	SECTION C: Update AND Outbreak Declared Over Date of onset for most recent case of ILI (dd/mm/yyyy): // If over, date outbreak declared over (dd/mm/yyyy): //						
	Numbers to date	Residents/Students	Staff				
	Total						
	With ILI						
	Hospitalized						
	Died						
SECTIO	ON D: Laboratory In	formation					
Speci	Specimen(s) submitted? ☐ Yes (location:) ☐ No ☐ Don't know						
-	` '	d?□ Yes (specify:	·	☐ Don't know			