## British Columbia (BC) INFLUENZA SURVEILLANCE 2008-2009 BULLETIN



**BC Centre for Disease Control** 

Vanita Sahni, Travis Hottes, Naveed Janjua, & Danuta Skowronski BCCDC Influenza & Emerging Respiratory Pathogens Team

Number 27: Week 31 August 2 - 8, 2009

### Influenza Activity due to Novel Pandemic H1N1 Show Signs of Decline

#### **Contents:** Highlights Page 1 Sentinel Physicians Page 1 MSP Page 1 Page 1 ILI Outbreaks Laboratory Reports Page 1 Novel Pandemic H1N1 Page 2 Canadian Data Page 2 International Data Page 2 Vaccine Composition Page 3 List of Acronyms Page 3 Web Sites Page 3 Weekly Sentinel ILI Graph Page 4 MSP Graphs Pages 4-6 ILI Outbreaks Graph Page 6 Page 7 Lab Summary Graphs nH1N1 Graphs Page 8 ILI Outbreak Form Page 9

#### **Highlights**

In week 31 (August 2 – August 8), the proportion of patients presenting to sentinel physicians with ILI showed a slight decrease, but remained above the expected range for this time of year. Medical Services Plan claims for influenza illness have also declined to levels consistent with the historical median. No school or facility influenza outbreaks were reported during this period. Eighteen percent (49/270) of respiratory specimens tested at the BC Provincial Laboratory during week 31 were positive for novel pandemic H1N1 virus (nH1N1), a decrease from 27% in week 30. To-date approximately 5.5% of nH1N1 cases in BC have been admitted to hospital. Together, BC surveillance indicators suggest signs of decline in still above average ILI activity, predominantly attributed to nH1N1.

#### Sentinel Physicians

During week 31, the percentage of patients presenting to sentinel physicians with ILI was 0.24%. This is a decrease from 0.43% during week 30. (See graph on page 4.)

#### **MSP**

Influenza illness as a proportion of all submitted BC Medical Services Plan (MSP) decreased in week 31 to levels consistent with the historical median. On a regional level only VIHA maintained an elevated proportion of claims related to ILI compared to previous years (See graphs on pages 4-6.)

#### **ILI Outbreaks**

No influenza outbreaks were reported in schools or facilities during week 31. Since April 20, when public health partners were first informed of the evolving situation in Mexico, specimens have been submitted to BCCDC Laboratory Services in relation to 33 ILI outbreak investigations (22 in LTCFs, 4 in schools, 2 in ACFs, 2 in correctional facilities, 2 in summer camps, and 1 in a workplace). Influenza A/H3N2 was identified in 4 of the investigations (all LTCFs), nH1N1 was identified in 4 (two summer camps, one school, one correctional facility), influenza B in 1 school, rhino/enterovirus in 3 LTCFs, HMPV in 2 LTCFs, and coronavirus in a workplace. No pathogen was identified in the other 18. (See graph on page 6.)

Please remember to notify BCCDC of any ILI outbreaks occurring in your region by sending an e-mail to <a href="mailto:ilioutbreak@bccdc.ca">ilioutbreak@bccdc.ca</a> and attaching the outbreak report form (a copy is found at the end of this report).

#### **Laboratory Reports**

BCCDC Laboratory Services tested 270 respiratory specimens in week 31. No (0.0%) specimens tested positive for human influenza viruses. Forty-nine (18.1%) tested positive for nH1N1, a decrease in the proportion positive compared to previous weeks. Other respiratory pathogens detected included: rhino/enterovirus (1.8% of specimens tested), adenovirus (0.7%), HMPV (0.4%) and parainfluenza (1.1%).

During week 31, Children's and Women's Health Centre Laboratory tested 39 respiratory specimens. Five tested positive for nH1N1, and 1 tested positive for parainfluenza. (See graphs on page 7.)

# British Columbia (BC) INFLUENZA SURVEILLANCE 2008-2009 BULLETIN



#### **Novel pandemic H1N1**

BCCDC continues to monitor the novel H1N1 virus pandemic. Approximately 5.5% of nH1N1 cases in BC have been admitted to a hospital, and 4 cases reported to-date have died. The age distribution of nH1N1 cases indicates that younger persons are disproportionately affected. An epidemic curve showing BC ambulatory and hospitalized cases as well as a graph showing the age-stratified cumulative case rates are presented on page 8. For further description of BC nH1N1 cases, visit:

http://www.bccdc.ca/discond/DiseaseStatsReports/influSurveillanceReports.htm

nH1N1-related information and resources for healthcare professionals, is available here: <a href="http://www.bccdc.ca/resourcematerials/newsandalerts/health">http://www.bccdc.ca/resourcematerials/newsandalerts/health</a> alerts/H1N1FluVirusHumanSwineFlu.htm

#### **CANADA**

#### **FluWatch**

During week 30 overall influenza activity in Canada remained higher than expected for this time of year but showed some signs of decrease. The proportion of tests positive for influenza in Canada remained approximately constant compared to the previous week at 9.9%. The ILI consultation rate decreased for the second consecutive week to 15 per 1000 patient visits. <a href="http://www.phac-aspc.gc.ca/fluwatch/">http://www.phac-aspc.gc.ca/fluwatch/</a>

#### **National Microbiology Laboratory**

Since Sept 1, 2008 and as of August 13, 1241 influenza isolates from provincial and hospital labs have been characterized at the National Microbiology Laboratory (NML):

254 A/Brisbane/59/07(H1N1)-like\* † from BC, AB, SK, MB, ON, QC, NB, NS, & PEI;

172 A/Brisbane/10/07(H3N2)-like\* † from all ten provinces;

11 B/Florida/04/06(Yamagata)-like\* from AB, ON, QC, & NB:

379 B/Malaysia/2506/04(Victoria)-like from all ten provinces;

180 B/ Brisbane/60/08(Victoria)-like † from BC, AB, SK, MB, ON, QC, NB, NS, & NU;

And, 245 A/California/07/2009-like§ from BC, AB, SK, MB, ON, QC, NB, NS, NT, & NU;

\* indicates a strain match to the 2008-09 vaccine

† indicates a strain match to the 2009-10 vaccine

#### **Antiviral Resistance**

Drug susceptibility testing at the NML as of August 13 indicated that most (n=315) human influenza A/H1N1 isolates tested to date were resistant to oseltamivir (one human H1N1 isolate identified since mid-April was sensitive). All human H3N2 (n=194), influenza B (n=573), and nH1N1 (n=421) isolates tested at the NML were found to be sensitive to oseltamivir. Of the isolates tested for amantadine resistance, all (n=313) human H1N1 isolates were found to be sensitive, all (n=392) human H3N2 isolates were found to be resistant, and all (n=340) nH1N1 isolates were found to be resistant. All 1256 (253 human H1N1, 190 human H3N2, 578 influenza B, and 235 nH1N1) isolates that have been tested for zanamivir resistance were sensitive.

On July 21, Canada reported its first case of oseltamivir resistant nH1N1 in a patient from Quebec who received post-exposure prophylaxis following illness in a family member. Only five other nH1N1 isolates resistant to oseltamvir (from Hong Kong (1), Japan (3) and Denmark (1)) have been identified in cases.

In summary, global surveillance has shown that circulating nH1N1 viruses are resistant to amantadine but remain sensitive to zanamivir and oseltamivir, although sporadic cases of oseltamivir resistance have been observed.

#### INTERNATIONAL

In the United States, influenza activity levels decreased during week 31 but remained higher than usual for this time of year. Nineteen percent of respiratory specimens tested in reference laboratories during week 31 were positive for influenza, representing a steady decrease from the peak of 39% during week 24. Over 98% of the subtyped influenza A viruses during week 31 were nH1N1. Influenza activity in Europe remains low in most countries, with the exception of Ireland and the UK (England and Northern Ireland) which reported medium activity predominantly due to nH1N1 for the week ending August 9. Details are available at: http://www.cdc.gov/flu/weekly/ and http://www.eiss.org.

Several countries in the Southern Hemisphere have reported severe winter influenza activity, with nH1N1 accounting for the majority of detections in Australia, Chile, Argentina and Brazil. Notably as of August 4th

<sup>§</sup> A/California/07/2009 (H1N1) is the variant reference virus (nH1N1) selected by WHO as a potential candidate for a pandemic influenza A/H1N1 vaccine.

## British Columbia (BC) INFLUENZA SURVEILLANCE 2008-2009 BULLETIN

in Australia about 80% of confirmed influenza A isolates are nH1N1. Eleven percent of cases have been hospitalized and of these hospitalized cases 2.6% have died; overall 0.3% of cases have died. In New Zealand 63-73% of influenza viruses are nH1N1. Consultations with sentinel physicians have declined for the third consecutive week, but remains elevated compared to previous years. As of August 9, approximately 30% of cases have been hospitalized and of these hospitalized cases 1.1% have died; overall 0.3% of cases have died.

In the America's region nH1N1 about 60% of confirmed cases are less than 20 years and between 53 and 59% have underlying conditions. In Argentina there is a downward trend in the number of cases, however in El Salvador the trend is increasing. In South Africa a different pattern is observed, for week 29, 84% of influenza isolates were H3N2 and 10% nH1N1.

For more information, see:

http://www.health.gov.au/internet/main/publishing.nsf/Content/cda-surveil-ozflu-flucurr.htm

http://www.surv.esr.cri.nz/virology/influenza weekly update.

For up-to-date information on nH1N1 globally, visit the WHO website at:

http://www.who.int/csr/disease/swineflu/en/index.html

#### **Vaccine Composition**

The 2008-09 influenza vaccine contained the following virus antigens:

- A/Brisbane/59/2007(H1N1)-like
- A/Brisbane/10/2007(H3N2)-like
  Note: A/Uruguay/716/2007(H3N2) is antigenically
  equivalent to A/Brisbane/10/2007(H3N2) and may be
  included by vaccine producers.
- B/Florida/04/2006(Yamagata lineage)-like

The WHO has announced the recommended components of the 2009-10 northern hemisphere seasonal influenza vaccine:

- A/Brisbane/59/2007(H1N1)-like
- A/Brisbane/10/2007(H3N2)-like
- B/Brisbane/60/2008(Victoria lineage)-like

Thus, only the B component will be changed from the 2008-09 vaccine. Additional information can be found here:

http://www.who.int/csr/disease/influenza/200902\_recommendation.pdf.

#### Contact Us:

#### **Epidemiology Services**

BC Centre for Disease Control (BCCDC) 655 W. 12<sup>th</sup> Ave, Vancouver BC V5Z 4R4 Tel: (604) 660-6061 / Fax: (604) 660-0197 InfluenzaFieldEpi@bccdc.ca



#### BC Centre for Disease Control

AI: Avian Influenza

FHA: Fraser Health Authority
HMPV: Human metapneumovirus
HSDA: Health Service Delivery Area
IHA: Interior Health Authority
ILI: Influenza-Like Illness

ILI: Influenza-Like Illness LTCF: Long Term Care Facility MSP: BC Medical Services Plan NHA: Northern Health Authority

**NML:** National Microbiological Laboratory **OIE:** World Organization for Animal Health

RSV: Respiratory syncytial virus

VCHA: Vancouver Coastal Health Authority VIHA: Vancouver Island Health Authority WHO: World Health Organization

#### Web Sites

#### 1. Influenza Web Sites

Canada – Flu Watch:

http://www.phac-aspc.gc.ca/fluwatch/

NACI Statement on Influenza Vaccination for the 2008-09

Season: http://www.phac-aspc.gc.ca/publicat/ccdr-

rmtc/08vol34/acs-3/index-eng.php Washington State Flu Updates:

http://www.doh.wa.gov/ehsphl/epidemiology/CD/HTML/FluU

pdate.htm

USA Weekly Surveillance reports:

http://www.cdc.gov/flu/weekly/

European Influenza Surveillance Scheme:

http://www.eiss.org/index.cgi

WHO - Global Influenza Programme:

http://www.who.int/csr/disease/influenza/mission/

WHO – Weekly Epidemiological Record:

http://www.who.int/wer/en/ Influenza Centre (Australia):

http://www.influenzacentre.org/

#### 2. Avian Influenza Web Sites

World Health Organization – Avian Influenza: <a href="http://www.who.int/csr/disease/avian">http://www.who.int/csr/disease/avian</a> influenza/en/

World Organization for Animal Health: http://www.oie.int/eng/en\_index.htm

#### 3. This Report On-line

http://www.bccdc.ca/dis-

cond/DiseaseStatsReports/influSurveillanceReports.htm

#### 4. Swine Influenza Web Sites

BCCDC: <a href="http://www.bccdc.ca/dis-cond/a-z/">http://www.bccdc.ca/dis-cond/a-z/</a> h/HumanSwineFlu/default.htm

PHAC: http://www.phac-aspc.gc.ca/alert-

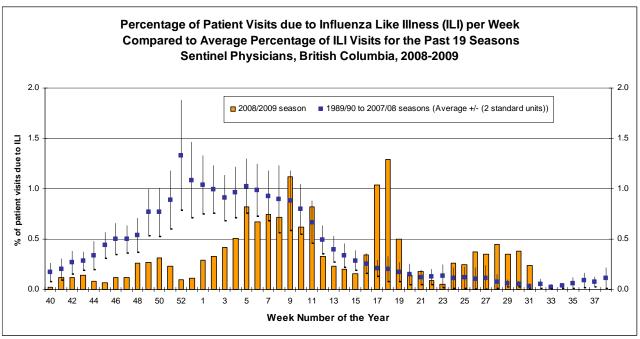
alerte/swine 200904-eng.php

US CDC: http://www.cdc.gov/swineflu/index.htm

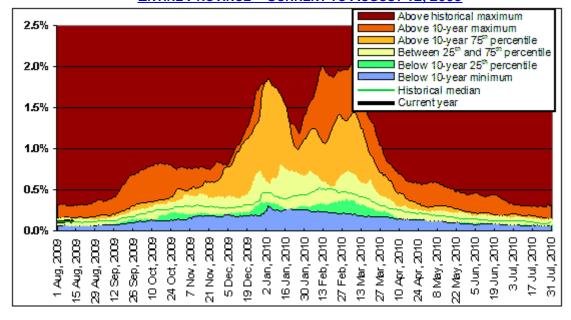
WHO: http://www.who.int/csr/disease/swineflu/en/index.html



#### **WEEKLY SENTINEL ILI**



### INFLUENZA ILLNESS CLAIMS\* VIA BC MEDICAL SERVICES PLAN (MSP) ENTIRE PROVINCE – CURRENT TO AUGUST 12, 2009



<sup>\*</sup> Influenza illness is tracked as the percentage of all submitted MSP general practitioner claims with ICD-9 code 487 (influenza).

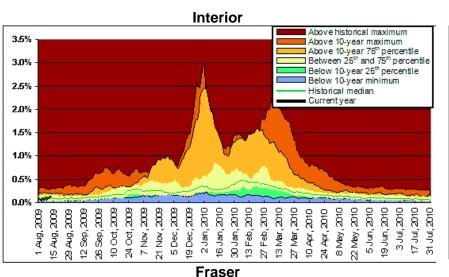
#### NOTE:

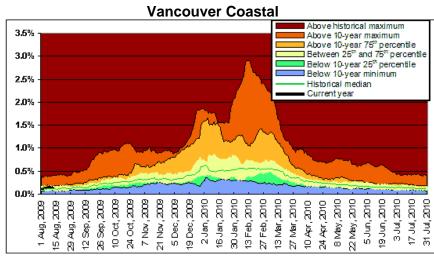
- MSP week 27 Sep 2008 corresponds to sentinel ILI week 40.
- The MSP year begins (and was re-set) on August 1, for previous trends please see last weeks Influenza Bulletin.

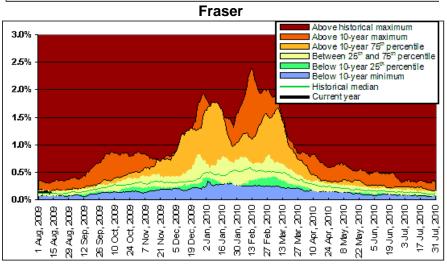
## British Columbia (BC) INFLUENZA SURVEILLANCE 2008-2009 BULLETIN

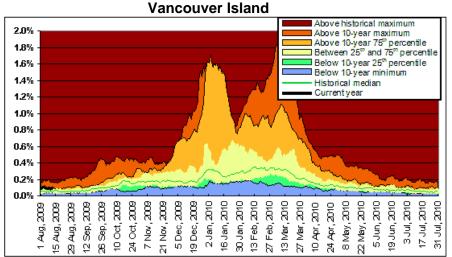


### INFLUENZA ILLNESS CLAIMS\* VIA BC MEDICAL SERVICES PLAN (MSP) BY REGIONAL HEALTH AUTHORITY (RHA) – CURRENT TO AUGUST 11, 2009



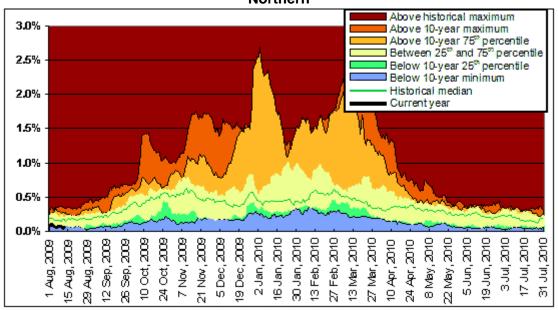




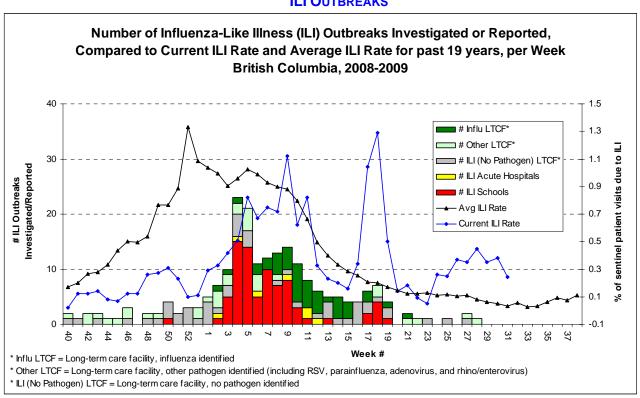






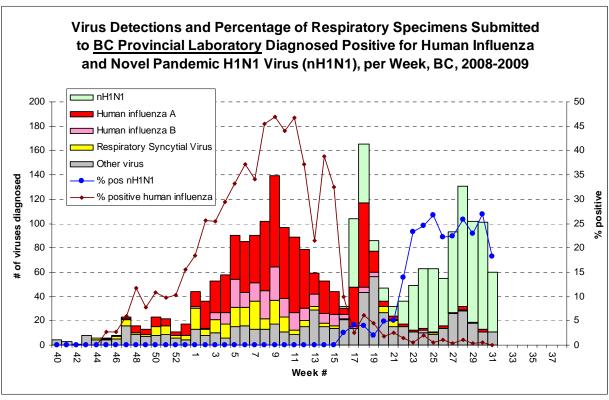


#### **ILI OUTBREAKS**

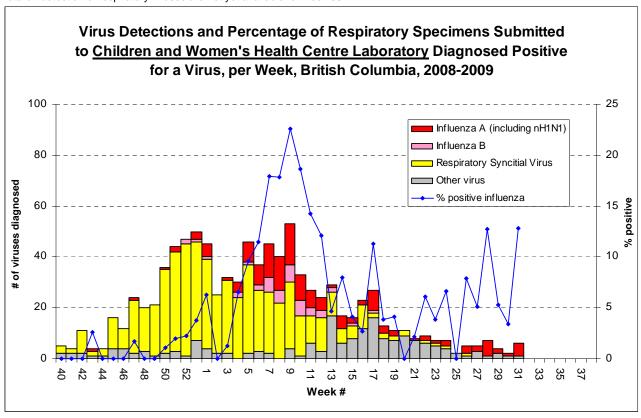




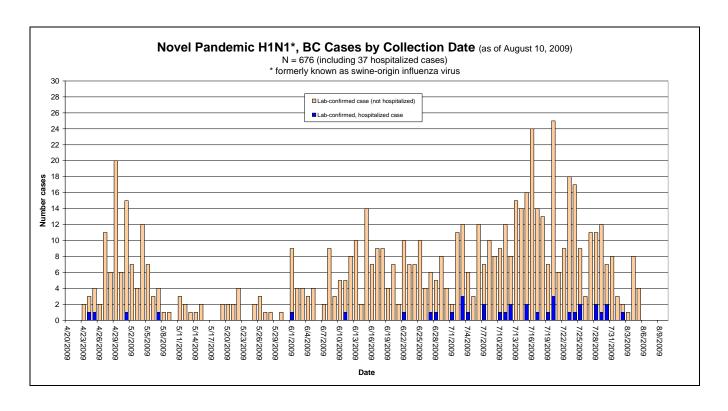
#### **LABORATORY SUMMARY**

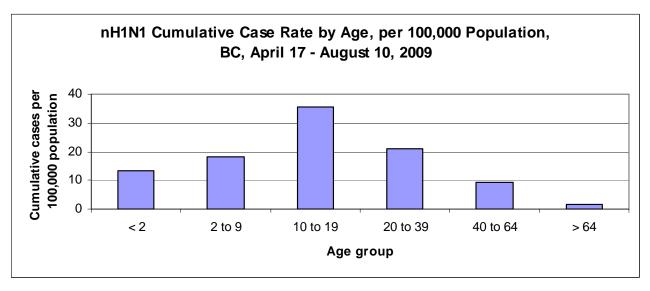


**Note:** The increase in bars during weeks 17-19 above reflects the large surge in specimens submitted to BCCDC for testing (2594 specimens were tested, a 5-fold increase over the number of tests performed during the 3-week period of peak activity this season). Data on detection of respiratory viruses are not yet available for week 30.



#### **nH1N1 – RELATED GRAPHS**





### Influenza-Like Illness (ILI) Outbreak Summary Report Form

Please complete and email to ilioutbreak@bccdc.ca or fax to (604) 660-0197

**ILI**: Acute onset of respiratory illness with fever and cough and with one or more of the following: sore throat, arthralgia, myalgia, or prostration which *could* be due to influenza virus. In children under 5, gastrointestinal symptoms may also be present. In patients under 5 or 65 and older, fever may not be prominent.

Schools and work site outbreak: greater than 10% absenteeism on any day, most likely due to ILI.

Residential institutions (facilities) outbreak: two or more cases of ILI within a seven-day period.

Perso	n Reportir	ng:	Title	: <u></u>		
Conta	ct Phone:		Email:			
	n Authority		HSD			
Full F	acility Nam	ne:				
Is this report: ☐ Firs		☐ First Noti	fication (complete section	n B below; Sectio	n D if ava	nilable)
	•		complete section C belov			,
		•	Over (complete section		•	able)
ECTIC	ON B: Fir	rst Notificat	ion			
Туре	of facility:	□ LTCF	☐ Acute Care H	lospital	□ Senior'	s Residence
		(if ward or w	ring, please specify name	e/number:		
		□ Workplace	• •	es:)	-	
Date of	of onset of	first case of	LI (dd/mm/yyyy):	/		_
		ers to date	Residents/Students	Staff		
		Γotal				
	With ILI Hospitalized					
	1105	pitalizeu				
		Died				
Date of	ON C: Up	Died date AND O	case of ILI (dd/mm/yyyy):		/////	
Date of	ON C: Upon of onset for onset for outlined the outlined t	date AND Corr most recent break declareers to date	case of ILI (dd/mm/yyyy		//	
Date of	ON C: Upon of onset for onset for outlined the outlined t	date AND Or most recent break declare	case of ILI (dd/mm/yyyy d over (dd/mm/yyyy):	):/_	////	
Date of	of onset for date out	date AND Or most recent break declare ers to date	case of ILI (dd/mm/yyyy d over (dd/mm/yyyy):	):/_	////	
Date of	ON C: Upon of onset for onset for outline outl	Died  date AND Our most recent break declare ers to date  Total  ith ILI pitalized	case of ILI (dd/mm/yyyy d over (dd/mm/yyyy):	):/_	///////	
Date of	ON C: Upon of onset for onset for outline outl	date AND Or most recent break declare ers to date	case of ILI (dd/mm/yyyy d over (dd/mm/yyyy):	):/_	//	
Date of	ON C: Upon of onset for onset for onset for outline ou	date AND Or most recent break declare ers to date  Total Tith ILI pitalized Died	case of ILI (dd/mm/yyyy d over (dd/mm/yyyy): Residents/Students	):/_	//	
Date of If over	ON C: Upon of onset for onset for onset for outline ou	Died  date AND Our most recent break declare ers to date  Total  ith ILI pitalized  Died  boratory Inf	case of ILI (dd/mm/yyyy d over (dd/mm/yyyy): Residents/Students	):/ _ / _ Staff	///	Don't know